



This report has been prepared by Member Services staff based on registration data for the 2019 membership year (September 1, 2018 through December 31, 2019). Questions about this report should be addressed to Member Services staff at USA Swimming Headquarters: 719-866-4578, membership@usaswimming.org.

February 2020

Table of Contents

what is USA Swimming?	2
Local Swimming Committees Map	3
Membership History	4
Categories of Athlete, Club and Non-athlete Memberships	5
Premium and Outreach Athlete Membership	7
Premium and Outreach Athlete Membership by LSC	8
News/Renews by Age Groups	10
Retention Rate	11
Outreach Athlete Membership	12
Athlete Members with a Disability	14
Ethnicity	16
Flex Athlete Membership	18
Flex Athlete Membership by LSC	18
News/Renews by Age Groups	20
Flex Members with a Disability	22
Ethnicity	24
Seasonal Athlete Membership	27
Season 1 Athlete Membership by LSC	28
Season 2 Athlete Membership by LSC	29
Individual Season Athlete Membership by LSC	29
Season 1 News/Renews by Age Groups	30
Season 2 News/Renews by Age Groups	31
Individual Season Athlete News/Renews by Age Groups	32
Combined Seasonal Athlete News/Renews by Age Groups	33
(includes Season 1, Season 2 and Individual Season)	
Athlete Members with a Disability	
Ethnicity	
Single-Meet Open Water Athlete Membership	
Single-Meet Open Water Athlete Membership by LSC	
News/Renews by Age Groups	
Athlete Members with a Disability	
Ethnicity	
Year-round Club Membership	41
Year-round Club Membership by LSC	41
Count of Clubs by Number of Year-round Athletes	42
Seasonal Club Membership	
Season 1 Club Membership by LSC	
Season 2 Club Membership by LSC	
Non-athlete Membership	
Non-athlete Membership by LSC	
Coaches and Officials	
Other	
Ethnicity	
Allied Membership	
Affiliate Membership	52



VISION STATEMENT

To inspire and enable our members to achieve excellence in the sport of swimming and in life.

MISSION STATEMENT

USA Swimming is the National Governing Body for the sport of swimming. We administer competitive swimming in accordance with the Olympic & Amateur Sports Act. We provide programs and services for our members, supporters, affiliates and the interested public. We value these members of the swimming community and the staff and volunteers who serve them. We are committed to excellence and the improvement of our sport. We are committed to providing a safe and positive environment for all members.

CORE OBJECTIVES

USA Swimming has adopted three core objectives. These core objectives establish the foundation of the strategic business plan for our sport. USA Swimming encourages all members to participate in the local, regional and national efforts to ensure that these objectives are accomplished.

BUILD the Base – We seek to expand our membership in order to share our sport with as many other people as possible. We are especially committed to sharing the values of our sport with young people, who may discover that swimming is an activity they can enjoy for their entire life.

PROMOTE the Sport – We want swimming to receive as much publicity as possible because we believe that the more people learn about our sport the more inclined they will be to join the ranks of our membership. We are proud of our sport and we seek to celebrate it whenever possible.

ACHIEVE Sustained Competitive Success – USA Swimming has been ranked as the number one swimming nation in the world for more than 40 years. We seek to continue this tradition of competitive excellence. When our elite athletes are successful in fulfilling their Olympic dreams, our society benefits from the inspiration these athletes give us.ww

2019 IN REVIEW FAST FACTS

411,672 INDIVIDUAL 2,988 CLUB MEMBERS CLUB MEMBERS

AVERAGE AGE OF AN ATHLETE MEMBER

\$22,481,734 TOTAL MEMBERSHIP REVENUE

53.2% vs. 46.8%

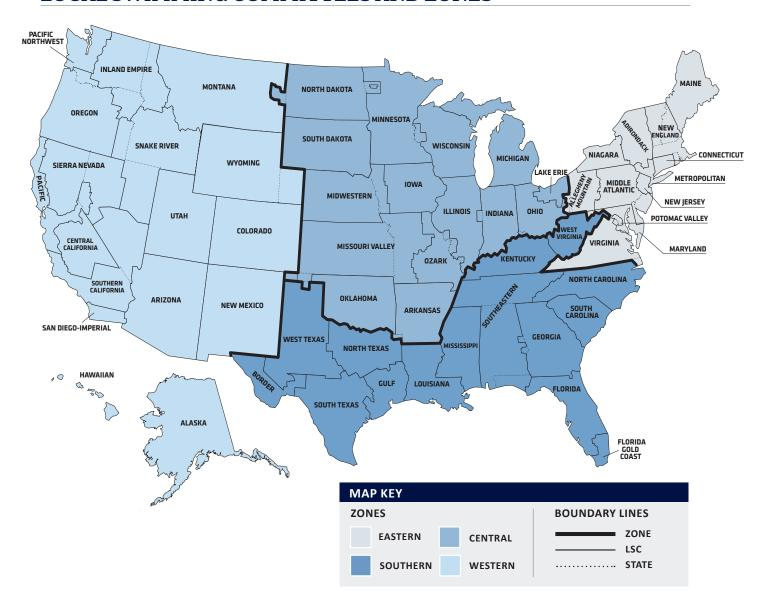
COACHES:

51.4% vs. **48.6%**

OFFICIALS:

45.2% vs. 54.8%

LOCAL SWIMMING COMMITTEES AND ZONES



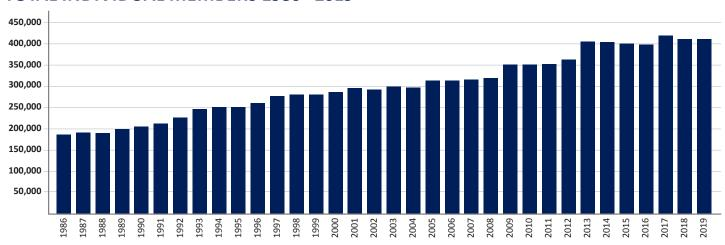


MEMBERSHIP HISTORY 1986 - 2019

YEAR	PREMIUM/ Outreach Athlete	INC/ DEC	FLEX Athlete	INC/ DEC	SEASONAL ATHLETE	INC/ DEC	SINGLE-MEET Open Water Athlete	INC/ DEC	YEAR-ROUND CLUB/ORG	INC/ DEC	SEASONAL Club	INC/ DEC	NON-ATHLETE	INC/ DEC	TOTAL Individual Members	INC/ DEC
2019	327,337	-5.6%	25,183		18,728	-24.4%	151	-21.8%	3,033	0%	111	-5.9%	40,273	1.6%	411,672	0.1%
2018	346,735	-2.2%			24,759	-1.7%	193	-59.0%	3,034	0.10%	118	-7.8%	39,637	1.2%	411,324	-1.9%
2017*	354,627	5.54%			25,175	5.52%	471	44.48%	3,030	0.63%	128	-0.78%	39,154	2.03%	419,427	5.2%
2016	336,026	-0.3%			23,858	-5.8%	326	-8.4%	3,011	1.2%	129	-9.8%	38,375	2.6%	398,585	-0.4%
2015	337,084	-0.8%			25,326	-8.5%	356	12.7%	2,975	0.2%	143	13.5%	37,399	2.4%	400,165	-1.1%
2014	339,903	-0.2%			27,683	-6.3%	316	-6.2%	2,970	1.9%	126	0%	36,521	5.9%	404,423	-0.1%
2013*	340,568	13.2%			29,555	-1.70%	337	127.7%	2,915	1.1%	126	0.8%	34,480	7.7%	404,940	11.5%
2012	300,884	3.3%			30,074	-0.20%	148	-12.9%	2,884	2.8%	125	4.2%	32,013	2.8%	363,119	3.0%
2011	291,182	1.5%			30,133	-8.8%	170	-60.5%	2,805	2.0%	120	5.3%	31,154	2.0%	352,639	0.5%
2010	286,900	0.3%			33,027	-5.3%	430	68.0%	2,750	2.6%	114	4.6%	30,554	3.4%	350,911	0.0%
2009*	286,147	11.3%			34,866	3.5%	256	41.4%	2,681	-0.7%	109	-10.7%	29,557	3.9%	350,826	9.8%
2008	257,180	2.2%			33,672	-4.8%	181	-8.1%	2,701	0.3%	122	1.6%	28,447	-0.9%	319,480	1.2%
2007	251,547	0.9%			35,388	0.4%	197	109.6%	2,692	-0.7%	120	26.3%	28,695	1.0%	315,827	0.9%
2006	249,326	0.1%			35,253	-2.7%	94	32.4%	2,712	-0.4%	95	-11.2%	28,416	2.0%	313,089	-0.1%
2005*	249,182	7.3%			36,249	-2.0%	71		2,724	-0.4%	107	-6.1%	27,847	2.0%	313,349	5.6%
2004	232,361	-1.1%			36,970	-0.6%	0		2,736	-3.5%	114	7.5%	27,314	-1.2%	296,645	-1.1%
2003	235,013	3.0%			37,176	-2.1%	0		2,834	4.0%	106	-9.4%	27,652	5.1%	299,841	2.5%
2002	228,216	-1.7%			37,978	0.7%	0		2,724	-2.1%	117	2.6%	26,322	0.7%	292,516	-1.2%
2001*	232,253	4.9%			37,715	-3.8%	0		2,783	1.0%	114	-3.4%	26,151	1.6%	296,119	3.4%
2000	221,352	1.9%			39,223	5.30%	0		2,755	0.1%	118	-5.6%	25,732	-0.5%	286,307	2.1%
1999	217,325	1.5%			37,237	-8.10%	0		2,753	0.4%	125	-3.1%	25,852	-2.2%	280,414	-0.3%
1998	214,206	1.2%			40,518	2.50%	0		2,765	2.7%	129	12.2%	26,426	1.7%	281,150	1.4%
1997*	211,728	8.1%			39,525	-1.9%	0		2,692	2.8%	115	-18.4%	25,973	4.8%	277,226	6.2%
1996	195,853	2.1%			40,300	16.1%	0		2,618	0.2%	141	11.0%	24,788	0.2%	260,941	3.8%
1995	191,855	0.7%			34,703	-4.3%	0		2,612	2.2%	127	42.6%	24,740	2.6%	251,298	0.1%
1994	190,559	1.00%			36,251	5.8%	0		2,556	-0.6%	89		24,124	-0.2%	250,934	1.6%
1993*	188,647	10.10%			34,262	2.9%	0		2,571	4.8%	0		24,167	11.2%	247,076	9.1%
1992	171,346	3.50%			33,309	28.8%	0		2,453	0.7%	0		21,726	3.3%	226,381	6.5%
1991	165,622	2.3%			25,867	9.7%	0		2,435	2.4%	0		21,040	5.8%	212,529	3.5%
1990	161,885	2.0%			23,579	13.5%	0		2,379	-2.0%	0		19,885	-0.7%	205,349	2.9%
1989*	158,681	3.8%			20,768	14.9%	0		2,428	0.2%	0		20,020	2.7%	199,469	4.7%
1988	152,937	-3.8%			18,077	30.0%	0		2,422	-2.6%	0		19,468	2.6%	190,482	-0.7%
1987	159,039	-6.3%			13,905		0		2,487	-4.0%	0		18,972	11.0%	191,916	2.8%
1986	169,676				0		0		2,590		0		17,085		186,761	

^{*} Year-round athlete membership has increased 4-12% in the post-Olympic years.

TOTAL INDIVIDUAL MEMBERS 1986 - 2019



Athlete, Club and Non-Athlete Memberships

ATHLETE MEMBERSHIP

PREMIUM* ATHLETE – Premium athlete membership is for a calendar year period (January - December). New athlete memberships processed on or after September 1 are valid through December 31 of the following year. USA Swimming's fee for registration year 2019 - \$62.00. *Formerly known as Year-Round

FLEX ATHLETE – Flex athlete membership is for a calendar year period (January - December). New memberships processed on or after September 1 are valid through December 31 of the following year. USA Swimming's fee for registration year 2019 – \$10.00. Flex athletes are limited to two (2) sanctioned meets (below Zone, Sectional and National levels) per registration year.

OUTREACH ATHLETE – Outreach athlete membership is a yearround athlete membership with reduced fee and is offered to under-represented and/or economically disadvantaged youth. Membership is for a calendar year period (January – December). New memberships processed on or after September 1 are valid through December 31 of the following year. USA Swimming's fee for registration year 2019 – \$5.00.

SEASONAL ATHLETE* – At the option of the Local Swimming Committee (LSC), seasonal athlete membership may be offered for one or two periods of not more than 150 days per period. The beginning and ending dates of each seasonal period is determined by the LSC.

In addition, and at the option of the LSC, individual season athlete membership may be offered for an unspecified but continuous period of not more than 150 days commencing on the date of registration.

Seasonal athletes may compete in USA Swimming competitions below the Zone Championship level. USA Swimming's fee for registration year 2019 - \$30.00.

*Note: Only one seasonal membership is allowed per year; must change to Premium to maintain membership in the same registration year.

SINGLE-MEET OPEN WATER ATHLETE – At the option of the LSC, membership may be offered for a period of three (3) days of the specific date(s) of an open water competition(s). The athlete must compete unattached. Single-meet open water athletes may compete in USA Swimming competitions below the Zone Championship level. USA Swimming's fee for registration year 2019 – \$10.00.

CLUB MEMBERSHIP

YEAR-ROUND CLUB – Year-round club membership is for a calendar year period (January – December). New club memberships processed on or after September 1 are valid through December 31 of the following year. USA Swimming's fee for registration year 2019 - \$70.00.

SEASONAL CLUB – At the option of the LSC, seasonal club membership may be offered for one or two periods of not more than 150 days per period. The beginning and ending dates of each seasonal period is determined by the LSC. Seasonal clubs may compete in USA Swimming competitions below the Zone Championship level. USA Swimming's fee for registration year 2019 – \$40.00.

NON-ATHLETE MEMBERSHIP

Non-athlete membership is for a calendar year period (January – December). New non-athlete memberships processed on or after September 1 are valid through December 31 of the following year. Non-athlete members are coaches, officials, board members, parents and other individuals who do not swim. USA Swimming's fees for registration year 2019 – Individual: \$62.00; Life: \$1,000.00.



Premium and Outreach Athlete Membership

All Premium and Outreach athletes join USA Swimming through their Local Swimming Committee (LSC), one of 59 local organizations responsible for administering USA Swimming activities in a defined geographical area. Within each LSC, a designated Registration/Membership Chair is responsible for providing athlete registration information and applications to all interested individuals.

Premium and Outreach athlete membership is for a calendar year period (January - December). New athlete memberships processed on or after September 1 are valid through December 31 of the following year.

Premium and Outreach athlete membership provides liability and secondary accident medical insurance coverage, plus complimentary issues of Splash, the official USA Swimming magazine.

LOCAL SWIMMING COMMITTEE (LSC) ZONES

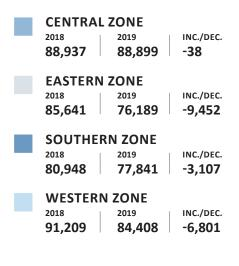
CENTRAL	EASTERN	WESTERN	SOUTHERN
AR - Arkansas	AD - Adirondack	AK - Alaska	BD - Border
IA - Iowa	AM - Allegheny Mountain	AZ - Arizona	FG - Florida Gold Coast
IL - Illinois	CT - Connecticut	CA - Southern California	FL - Florida
IN - Indiana	MA - Middle Atlantic	CC - Central California	GA - Georgia
LE - Lake Erie	MD - Maryland	CO - Colorado	GU - Gulf
MI - Michigan	ME - Maine	HI - Hawaiian	KY - Kentucky
MN - Minnesota	MR - Metropolitan	IE - Inland Empire	LA - Louisiana
MV - Missouri Valley	NE - New England	MT - Montana	MS - Mississippi
MW - Midwestern	NI - Niagara	NM - New Mexico	NC - North Carolina
ND - North Dakota	NJ - New Jersey	OR - Oregon	NT - North Texas
OH - Ohio	PV - Potomac Valley	PC - Pacific	SC - South Carolina
OK - Oklahoma	VA - Virginia	PN - Pacific Northwest	SE - Southeastern
OZ - Ozark		SI - San Diego - Imperial	ST - South Texas
SD - South Dakota		SN - Sierra Nevada	WT - West Texas
WI - Wisconsin		SR - Snake River	WV - West Virginia
		US - USA Swimming	
		UT - Utah	
		WY - Wyoming	

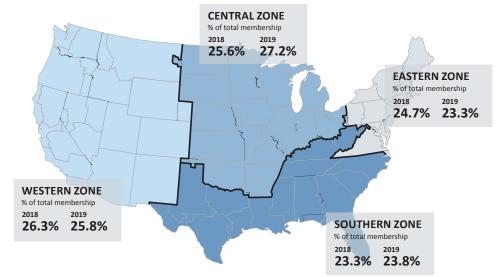
PREMIUM AND OUTREACH ATHLETE MEMBERSHIP 2018 VS. 2019

LSC CODE	LSC NAME	2018	2019	INC./DEC.
LOU GODE	ESO NAME	2010	2013	INO./ DEG.
AD	ADIRONDACK	2,268	2,021	-247
AK	ALASKA	2,184	2,021	-163
AM	ALLEGHENY MOUNTAIN	3,948	3,607	-341
AR	ARKANSAS	1,663	1,639	-24
AZ	ARIZONA	5,501	5,044	-457
BD	BORDER	915	840	-75
CA	SOUTHERN CALIFORNIA	22,680	21,201	-1,479
СС	CENTRAL CALIFORNIA	1,788	1,396	-392
со	COLORADO	7,443	7,301	-142
СТ	CONNECTICUT	6,066	5,890	-176
FG	FLORIDA GOLD COAST	5,077	5,053	-24
FL	FLORIDA	11,150	10,349	-801
GA	GEORGIA	8,007	7,836	-171
GU	GULF	10,013	9,098	-915
н	HAWAIIAN	3,028	2,796	-232
IA	IOWA	3,065	2,807	-258
IE	INLAND EMPIRE	1,407	1,236	-171
IL	ILLINOIS	22,271	21,072	-1,199
IN	INDIANA	11,239	10,213	-1,026
KY	KENTUCKY	2,615	2,324	-291
LA	LOUISIANA	2,852	2,834	-18
LE	LAKE ERIE	3,789	3,526	-263
MA	MIDDLE ATLANTIC	11,791	11,540	-251
MD	MARYLAND	5,531	5,303	-228
ME	MAINE	1,119	929	-190
МІ	MICHIGAN	9,406	8,980	-426
MN	MINNESOTA	8,259	8,232	-27
MR	METROPOLITAN	10,644	10,567	-77
MS	MISSISSIPPI	1,390	1,409	19
MT	MONTANA	1,083	1,102	19
MV	MISSOURI VALLEY	4,917	4,534	-383

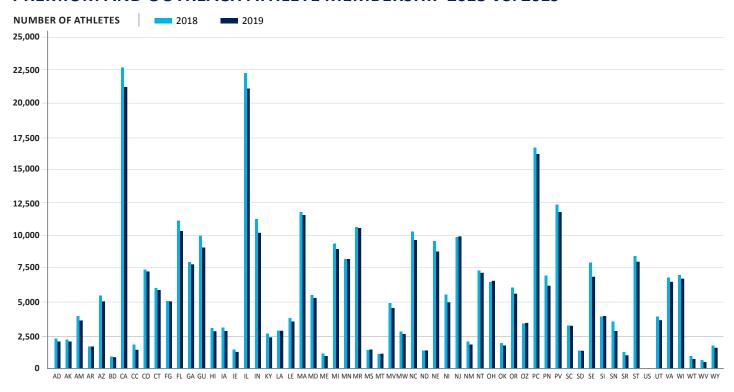
LSC CODE	LSC NAME	2018	2019	INC./DEC.
MW	MIDWESTERN	2,790	2,580	-210
NC	NORTH CAROLINA	10,323	9,669	-654
ND	NORTH DAKOTA	1,345	1,344	-1
NE	NEW ENGLAND	9,604	8,795	-809
NI	NIAGARA	5,580	4,975	-605
NJ	NEW JERSEY	9,894	9,942	48
NM	NEW MEXICO	2,034	1,783	-251
NT	NORTH TEXAS	7,364	7,200	-164
ОН	ОНІО	6,526	6,597	71
ОК	OKLAHOMA	1,920	1,721	-199
OR	OREGON	6,104	5,623	-481
OZ	OZARK	3,367	3,421	54
PC	PACIFIC	16,650	16,141	-509
PN	PACIFIC NORTHWEST	7,004	6,224	-780
PV	POTOMAC VALLEY	12,363	11,776	-587
SC	SOUTH CAROLINA	3,219	3,208	-11
SD	SOUTH DAKOTA	1,332	1,322	-10
SE	SOUTHEASTERN	7,969	6,900	-1,069
SI	SAN DIEGO-IMPERIAL	3,895	3,939	44
SN	SIERRA NEVADA	3,530	2,804	-726
SR	SNAKE RIVER	1,221	982	-239
ST	SOUTH TEXAS	8,484	8,031	-453
US	USA SWIMMING	19	36	17
UT	UTAH	3,898	3,624	-274
VA	VIRGINIA	6,833	6,521	-312
WI	WISCONSIN	7,048	6,753	-295
WT	WEST TEXAS	948	703	-245
wv	WEST VIRGINIA	622	472	-150
WY	WYOMING	1,740	1,551	-189
TOTAL		346,735	327,337	-19,398

2018 VS. 2019 PREMIUM AND OUTREACH ATHLETE MEMBERSHIP BY ZONE

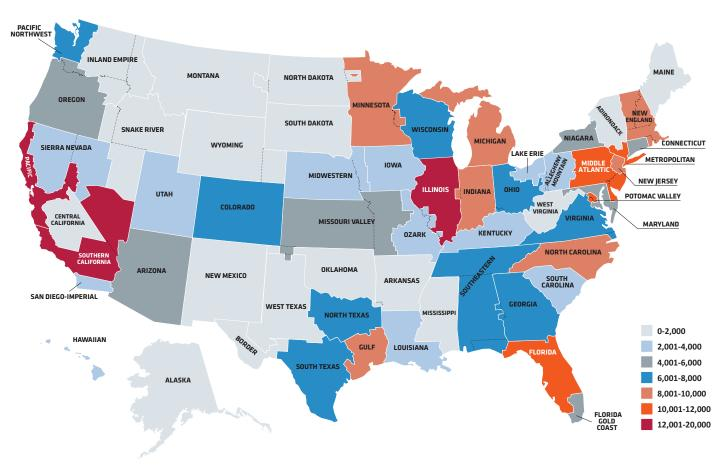




PREMIUM AND OUTREACH ATHLETE MEMBERSHIP 2018 VS. 2019



PREMIUM AND OUTREACH ATHLETE MEMBERSHIP 2018 VS. 2019

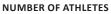


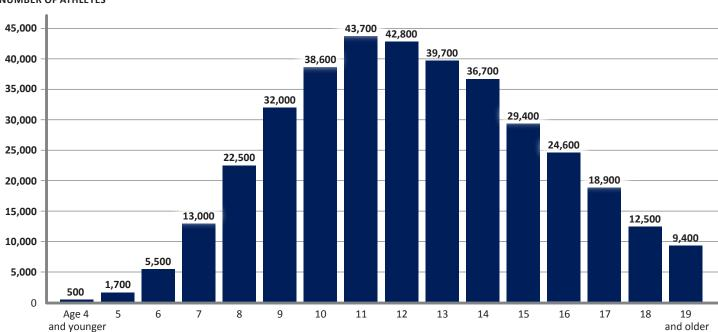
NEWS/RENEWS BY AGE GROUPS 2019 PREMIUM AND OUTREACH ATHLETE MEMBERSHIP

AGE	NEW FEMALE	RENEW FEMALE	TOTAL Female	% OF TOTAL Athletes	NEW Male	RENEW MALE	TOTAL Male	% OF TOTAL ATHLETES	GRAND TOTAL	% OF TOTAL ATHLETES
8 & UNDER	8,859	4,418	13,277	4.1%	7,409	3,596	11,005	3.4%	24,282	7.4%
9	6,384	6,759	13,143	4.0%	5,176	5,462	10,638	3.2%	23,781	7.3%
10	6,598	10,958	17,556	5.4%	5,435	8,716	14,151	4.3%	31,707	9.7%
11	6,278	14,363	20,641	6.3%	5,324	11,425	16,749	5.1%	37,390	11.4%
12	5,292	17,006	22,298	6.8%	4,328	13,164	17,492	5.3%	39,790	12.2%
13	3,677	17,268	20,945	6.4%	3,407	12,892	16,299	5.0%	37,244	11.4%
14	2,673	16,998	19,671	6.0%	2,549	12,895	15,444	4.7%	35,115	10.7%
15	1,587	14,626	16,213	5.0%	1,692	11,370	13,062	4.0%	29,275	8.9%
16	964	11,952	12,916	3.9%	1,180	9,961	11,141	3.4%	24,057	7.3%
17	564	9,515	10,079	3.1%	780	8,463	9,243	2.8%	19,322	5.9%
18	248	6,628	6,876	2.1%	395	6,492	6,887	2.1%	13,763	4.2%
19 & OVER	289	5,023	5,312	1.6%	350	5,949	6,299	1.9%	11,611	3.5%
TOTAL	43,413	135,514	178,927	54.7%	38,025	110,385	148,410	45.3%	327,337	

New membership is defined as someone who has not been registered since 1994. Renewed membership is defined as someone who prior to registering for 2019 had been registered as any membership type in any year since 1994. Ages are calculated as of December 31, 2019. The average age of a Premium/Outreach athlete is 13.

2019 ATHLETE MEMBERSHIP AGE DISTRIBUTION





2019 PREMIUM AND OUTREACH ATHLETE MEMBERSHIP RETENTION RATE

AGE	% OF FEMALE ATHLETES RETAINED	% OF MALE ATHLETES RETAINED	% OF TOTAL ATHLETES RETAINED
8 & UNDER	2.5%	2.4%	2.4%
9	3.8%	3.7%	3.7%
10	6.1%	5.9%	6.0%
11	8.0%	7.7%	7.9%
12	9.5%	8.9%	9.2%
13	9.7%	8.7%	9.2%
14	9.5%	8.7%	9.1%
15	8.2%	7.7%	7.9%
16	6.7%	6.7%	6.7%
17	5.3%	5.7%	5.5%
18	3.7%	4.4%	4.0%
19 & OVER	2.8%	4.0%	3.4%
TOTAL	75.7%	74.4%	75.1%

Number of Premium and Outreach athletes that have been registered for 5 or more consecutive years:

94,584

2018 VS. 2019 PREMIUM AND OUTREACH ATHLETE MEMBERSHIP

AGE	2018 Female	2019 Female	INC./DEC.	2018 Male	2019 MALE	INC./DEC.	2018 Total F/M	2019 Total F/M	INC./DEC.
8 & UNDER	15,649	13,277	-2,372	12,842	11,005	-1,837	28,491	24,282	-4,209
9	14,861	13,143	-1,718	11,912	10,638	-1,274	26,773	23,781	-2,992
10	19,553	17,556	-1,997	15,537	14,151	-1,386	35,090	31,707	-3,383
11	22,825	20,641	-2,184	17,782	16,749	-1,033	40,607	37,390	-3,217
12	23,575	22,298	-1,277	17,731	17,492	-239	41,306	39,790	-1,516
13	22,373	20,945	-1,428	16,719	16,299	-420	39,092	37,244	-1,848
14	21,048	19,671	-1,377	16,117	15,444	-673	37,165	35,115	-2,050
15	16,578	16,213	-365	13,365	13,062	-303	29,943	29,275	-668
16	12,895	12,916	21	10,827	11,141	314	23,722	24,057	335
17	10,059	10,079	20	9,042	9,243	201	19,101	19,322	221
18	6,965	6,876	-89	7,307	6,887	-420	14,272	13,763	-509
19 & OVER	5,154	5,312	158	6,019	6,299	280	11,173	11,611	438
TOTAL	191,535	178,927	-12,608	155,200	148,410	-6,790	346,735	327,337	-19,398

Number of Premium and Outreach athletes that have been registered for 10 or more consecutive years:

14,365

OUTREACH ATHLETE MEMBERSHIP


In 2019, there were 10,643 Outreach athlete members (which are included in the Premium athlete membership totals on pages 8 and 9). Outreach athlete membership offers qualified individuals the opportunity to become a USA Swimming year-round athlete member at a reduced fee. The national fee for Outreach athlete membership is \$5.00, and the Local Swimming Committee has the option to set a local fee that may not exceed \$2.00. The goal

is to provide opportunities in swimming to under-represented and/or economically disadvantaged youth in the United States. Each Local Swimming Committee determines how they will qualify athletes for outreach membership. They may use, but are not limited to, national guidelines based on Federal Food Stamps, Free School Lunch and/or Federal Poverty Guidelines.

OUTREACH ATHLETE MEMBERSHIP 2018 VS. 2019

LSC CODE	LSC NAME	2018	2019	INC./DEC.
AD	ADIRONDACK	34	45	11
AK	ALASKA	124	113	-11
AM	ALLEGHENY MOUNTAIN	48	41	-7
AR	ARKANSAS	30	33	3
AZ	ARIZONA	70	63	-7
BD	BORDER	0	0	0
CA	SOUTHERN CALIFORNIA	1,467	1,317	-150
СС	CENTRAL CALIFORNIA	26	21	-5
со	COLORADO	85	100	15
СТ	CONNECTICUT	23	26	3
FG	FLORIDA GOLD COAST	2	4	2
FL	FLORIDA	184	229	45
GA	GEORGIA	23	23	0
GU	GULF	306	237	-69
н	HAWAIIAN	99	98	-1
IA	IOWA	43	47	4
IE	INLAND EMPIRE	42	27	-15
IL	ILLINOIS	3,812	3,530	-282
IN	INDIANA	503	549	46
KY	KENTUCKY	84	139	55
LA	LOUISIANA	9	18	9
LE	LAKE ERIE	61	74	13
MA	MIDDLE ATLANTIC	103	41	-62
MD	MARYLAND	62	56	-6
ME	MAINE	31	29	-2
МІ	MICHIGAN	208	213	5
MN	MINNESOTA	54	55	1
MR	METROPOLITAN	108	185	77
MS	MISSISSIPPI	2	1	-1
MT	MONTANA	107	106	-1

LSC CODE	LSC NAME	2018	2019	INC./DEC.
MV	MISSOURI VALLEY	245	210	-35
MW	MIDWESTERN	82	64	-18
NC	NORTH CAROLINA	157	113	-44
ND	NORTH DAKOTA	10	14	4
NE	NEW ENGLAND	97	80	-17
NI	NIAGARA	377	423	46
NJ	NEW JERSEY	219	269	50
NM	NEW MEXICO	181	117	-64
NT	NORTH TEXAS	44	37	-7
ОН	ОНІО	80	81	1
ок	OKLAHOMA	36	51	15
OR	OREGON	329	278	-51
oz	OZARK	121	43	-78
PC	PACIFIC	251	263	12
PN	PACIFIC NORTHWEST	178	188	10
PV	POTOMAC VALLEY	35	23	-12
sc	SOUTH CAROLINA	14	34	20
SD	SOUTH DAKOTA	14	7	-7
SE	SOUTHEASTERN	140	133	-7
SI	SAN DIEGO-IMPERIAL	399	130	-269
SN	SIERRA NEVADA	116	150	34
SR	SNAKE RIVER	45	23	-22
ST	SOUTH TEXAS	114	139	25
UT	UTAH	130	131	1
VA	VIRGINIA	50	65	15
WI	WISCONSIN	87	82	-5
WT	WEST TEXAS	0	0	0
wv	WEST VIRGINIA	4	1	-3
WY	WYOMING	64	74	10
TOTAL		11,369	10,643	-726



2019 PREMIUM AND OUTREACH ATHLETE MEMBERS WITH A DISABILITY

Athletes are asked, but not mandated, to provide disability information on the registration form.

		BLIN Visually	D OR Impaired		F OR Hearing	PHYS Disai	SICAL BILITY		IITIVE BILITY	NO. OF
LSC CODE	LSC NAME	FEMALE	MALE	FEMALE	MALE	FEMALE	MALE	FEMALE	MALE	ATHLETES
AD	ADIRONDACK	3	6	5	4	4	0	7	9	35
AK	ALASKA	5	4	4	0	2	2	8	12	37
AM	ALLEGHENY MOUNTAIN	4	6	5	5	2	2	9	16	49
AR	ARKANSAS	1	2	4	1	5	1	11	8	31
AZ	ARIZONA	4	11	4	4	4	9	3	17	52
BD	BORDER	0	1	0	0	2	0	1	3	7
CA	SOUTHERN CALIFORNIA	19	16	5	15	25	18	22	62	178
СС	CENTRAL CALIFORNIA	6	5	5	1	2	3	2	4	27
СО	COLORADO	10	8	13	4	21	12	19	20	105
СТ	CONNECTICUT	4	7	7	5	5	2	5	12	47
FG	FLORIDA GOLD COAST	3	4	2	3	4	6	9	18	43
FL	FLORIDA	13	10	14	13	15	9	16	36	123
GA	GEORGIA	11	9	9	5	15	10	12	29	95
GU	GULF	13	5	10	7	12	11	14	24	95
ні	HAWAIIAN	2	0	3	0	2	2	2	9	20
IA	IOWA	3	4	1	3	7	4	6	8	36
IE	INLAND EMPIRE	3	3	2	0	4	1	6	7	24
IL	ILLINOIS	15	17	21	15	21	13	27	42	165
IN	INDIANA	26	18	21	21	20	16	22	58	188
KY	KENTUCKY	3	1	0	1	3	4	3	8	23
LA	LOUISIANA	2	0	1	3	1	4	7	25	42
LE	LAKE ERIE	7	1	10	4	5	4	9	15	49
MA	MIDDLE ATLANTIC	16	17	19	13	10	11	9	38	127
MD	MARYLAND	3	8	7	5	10	12	8	20	70
ME	MAINE	2	1	5	0	1	1	2	1	13
MI	MICHIGAN	8	6	13	7	14	8	9	44	103
MN	MINNESOTA	6	6	13	6	14	6	14	25	89
MR	METROPOLITAN	4	10	8	6	13	15	13	26	91
MS	MISSISSIPPI	4	2	2	2	0	2	3	4	18
MT	MONTANA	0	0	2	2	1	1	2	9	17

2019 PREMIUM AND OUTREACH ATHLETE MEMBERS WITH A DISABILITY

Athletes are asked, but not mandated, to provide disability information on the registration form.

		BLINI Visually			F OR Hearing		SICAL BILITY	COGN Disae	IITIVE BILITY	NO. OF
LSC CODE	LSC NAME	FEMALE	MALE	FEMALE	MALE	FEMALE	MALE	FEMALE	MALE	ATHLETES
MV	MISSOURI VALLEY	6	6	5	3	5	7	7	16	54
MW	MIDWESTERN	8	3	3	1	8	2	1	12	38
NC	NORTH CAROLINA	15	14	12	16	9	16	8	15	105
ND	NORTH DAKOTA	6	0	1	0	2	5	4	5	23
NE	NEW ENGLAND	8	4	13	8	11	6	14	34	95
NI	NIAGARA	8	2	7	1	7	5	10	24	62
NJ	NEW JERSEY	7	5	10	5	9	8	7	13	56
NM	NEW MEXICO	7	3	2	3	2	3	3	13	35
NT	NORTH TEXAS	4	4	6	7	7	6	7	24	63
ОН	ОНІО	9	20	6	8	13	11	13	30	103
ок	OKLAHOMA	6	4	4	7	4	1	6	16	46
OR	OREGON	7	6	9	9	18	9	12	24	90
OZ	OZARK	1	4	4	1	4	1	2	6	22
PC	PACIFIC	12	11	10	5	7	5	18	39	104
PN	PACIFIC NORTHWEST	11	8	10	4	10	6	14	27	86
PV	POTOMAC VALLEY	4	7	15	9	11	7	9	21	81
sc	SOUTH CAROLINA	7	4	4	8	5	4	4	13	44
SD	SOUTH DAKOTA	0	2	2	1	1	2	1	4	13
SE	SOUTHEASTERN	10	10	3	12	5	11	15	40	103
SI	SAN DIEGO-IMPERIAL	9	2	5	3	4	2	10	16	50
SN	SIERRA NEVADA	7	5	6	5	2	4	5	10	42
SR	SNAKE RIVER	3	1	5	0	1	1	5	5	20
ST	SOUTH TEXAS	11	16	13	15	19	13	13	39	132
UT	UTAH	4	6	4	4	8	7	5	14	48
VA	VIRGINIA	7	13	5	7	7	6	7	23	72
WI	WISCONSIN	7	10	15	8	8	10	13	25	91
WT	WEST TEXAS	1	0	0	1	0	0	1	4	7
WV	WEST VIRGINIA	0	0	0	1	0	0	1	4	5
WY	WYOMING	1	5	2	1	0	1	5	8	23
TOTAL		386	363	396	308	431	348	1,133	500	3,712

2019 PREMIUM AND OUTREACH ATHLETE MEMBERSHIP — ETHNICITY

Athletes are asked, but not mandated, to provide ethnicity information on the registration form.

		AFRI Amer Or b		AMERICA An Alaska	ID	AS	IAN	HISPA Lat	NIC OR TNO	NATIVE H AND C Pacific	THER	WH	ITE	OTH	IER	MIX	(ED	NO RES	SPONSE
LSC CODE	LSC NAME	FEMALE	MALE	FEMALE	MALE	FEMALE	MALE	FEMALE	MALE	FEMALE	MALE	FEMALE	MALE	FEMALE	MALE	FEMALE	MALE	FEMALE	MALE
AD	ADIRONDACK	5	2	1	1	62	57	15	5	0	0	651	375	4	5	54	20	472	292
AK	ALASKA	2	4	40	39	15	10	8	5	5	2	468	352	3	2	99	80	498	389
AM	ALLEGHENY MOUNTAIN	12	14	1	1	109	115	13	8	1	0	1,313	878	11	11	46	52	549	473
AR	ARKANSAS	15	12	1	4	47	60	23	26	3	0	630	494	5	8	48	33	123	107
AZ	ARIZONA	18	20	9	5	92	148	132	117	3	7	1,488	1,055	18	17	262	198	833	622
BD	BORDER	2	2	0	1	6	11	154	173	0	1	57	46	2	1	45	44	147	148
CA	SOUTHERN CALIFORNIA	98	63	11	11	1,710	2,405	892	734	45	41	2,908	2,321	101	117	1,277	1,050	3,703	3,714
СС	CENTRAL CALIFORNIA	12	5	2	1	46	51	68	56	5	1	276	220	6	14	100	82	252	199
со	COLORADO	20	10	6	0	159	134	96	70	5	3	2,217	1,463	20	20	288	237	1,485	1,068
СТ	CONNECTICUT	35	22	0	2	178	202	76	70	0	4	1,463	1,032	26	16	155	120	1,423	1,066
FG	FLORIDA GOLD COAST	73	42	3	1	43	56	350	492	3	1	533	536	45	42	152	158	1,260	1,263
FL	FLORIDA	72	70	6	5	221	237	237	259	2	4	2,534	2,051	40	53	364	304	2,073	1,817
GA	GEORGIA	230	203	3	0	231	335	91	84	2	2	2,135	1,668	39	32	237	187	1,256	1,101
GU	GULF	131	112	5	5	477	633	403	351	2	6	1,804	1,439	50	41	376	338	1,525	1,400
ні	HAWAIIAN	2	4	6	2	211	210	23	16	88	52	359	267	23	17	311	231	517	457
IA	IOWA	9	7	2	1	70	52	19	9	1	1	1,011	780	4	3	50	53	384	351
IE	INLAND EMPIRE	3	3	1	3	25	29	28	15	0	0	426	309	4	5	45	47	170	123
IL	ILLINOIS	118	5	7	535	683	347	266	5	4	4,553	3,476	110	107	497	422	5,204	4,576	1,326
IN	INDIANA	67	57	2	7	258	257	156	169	3	2	3,766	2,797	36	20	300	230	1,160	926
KY	KENTUCKY	10	8	0	2	42	36	13	13	0	0	753	606	5	8	36	27	414	351
LA	LOUISIANA	30	40	1	4	34	38	20	26	0	1	624	589	5	6	33	32	699	652
LE	LAKE ERIE	33	21	0	1	93	102	25	22	1	0	1,203	875	13	10	107	78	502	440
MA	MIDDLE ATLANTIC	109	84	8	8	334	430	85	78	10	9	3,724	3,063	42	33	259	220	1,647	1,397
MD	MARYLAND	149	116	2	1	175	228	36	39	2	2	1,537	1,221	21	18	198	168	784	606
ME	MAINE	9	8	0	0	10	14	5	1	0	2	438	269	8	5	25	11	80	44
МІ	MICHIGAN	81	69	3	8	238	307	58	57	2	1	2,991	1,999	26	19	247	183	1,474	1,217
MN	MINNESOTA	24	13	6	2	164	150	33	25	3	0	2,447	1,372	41	29	152	114	2,215	1,442
MR	METROPOLITAN	121	81	4	6	429	563	275	229	1	5	1,953	1,657	115	140	350	283	2,316	2,039
MS	MISSISSIPPI	21	33	0	0	37	34	10	14	1	0	387	372	3	10	27	27	209	224
MT	MONTANA	3	3	19	7	5	5	8	8	0	0	362	216	5	3	29	22	238	169
MV	MISSOURI VALLEY	16	16	2	5	66	88	87	70	3	1	1,209	873	10	8	88	75	1,070	846
MW	MIDWESTERN	10	10	3	1	41	42	27	30	0	0	933	753	8	4	63	38	371	246

2019 PREMIUM AND OUTREACH ATHLETE MEMBERSHIP — ETHNICITY

Athletes are asked, but not mandated, to provide ethnicity information on the registration form.

		AME	ICAN RICAN BLACK	AMERICA An Alaska		AS	IAN		NIC OR INO	AND (HAWAIAN OTHER ISLAND	WH	IITE	ОТІ	HER	MD	XED	NO RES	SPONSE
LSC CODE	LSC NAME	FEMALE	MALE	FEMALE	MALE	FEMALE	MALE	FEMALE	MALE	FEMALE	MALE	FEMALE	MALE	FEMALE	MALE	FEMALE	MALE	FEMALE	MALE
NC	NORTH CAROLINA	102	84	7	2	168	236	81	65	4	3	2,602	1,930	28	30	221	173	2,162	1,772
ND	NORTH DAKOTA	2	3	2	3	7	6	5	5	0	0	617	375	2	1	37	9	165	105
NE	NEW ENGLAND	64	37	5	9	448	563	94	57	1	0	2,795	1,806	103	78	248	195	1,382	910
NI	NIAGARA	113	90	27	6	88	108	38	35	1	0	1,765	1,284	21	27	128	78	679	487
NJ	NEW JERSEY	71	50	2	1	558	689	167	196	1	3	1,529	1,157	102	104	190	143	2,664	2,315
NM	NEW MEXICO	6	3	7	7	67	72	159	102	2	1	353	267	9	6	181	138	216	187
NT	NORTH TEXAS	81	44	8	9	690	911	141	131	6	3	1,394	1,203	39	40	293	271	1,003	933
ОН	ОНІО	43	26	3	0	141	180	36	35	2	6	2,195	1,670	20	18	201	158	996	867
ок	OKLAHOMA	6	8	24	20	55	62	28	32	0	1	454	391	3	7	117	74	229	210
OR	OREGON	11	16	18	10	204	244	91	59	4	1	1,558	1,042	16	28	242	190	1,021	868
OZ	OZARK	32	26	4	1	67	80	32	14	2	1	1,006	710	6	5	65	72	703	595
PC	PACIFIC	61	30	12	10	1,477	1,822	284	229	12	29	2,111	1,676	115	93	794	620	3,489	3,277
PN	PACIFIC NORTHWEST	32	15	5	2	518	646	59	44	11	4	1,494	1,173	46	30	395	279	765	706
PV	POTOMAC VALLEY	274	177	6	6	657	797	166	131	4	2	2,561	2,021	488	399	469	390	1,736	1,492
sc	SOUTH CAROLINA	30	27	1	1	37	33	21	38	2	0	1,120	832	10	12	76	60	490	418
SD	SOUTH DAKOTA	2	1	3	3	10	4	6	8	0	0	388	292	2	2	36	28	317	220
SE	SOUTHEASTERN	88	68	10	3	153	151	45	44	0	2	1,929	1,582	18	12	159	142	1,297	1,197
SI	SAN DIEGO- IMPERIAL	4	8	3	1	231	238	152	108	10	12	806	639	20	11	347	276	550	523
SN	SIERRA NEVADA	9	3	6	3	118	132	32	39	6	4	541	375	4	3	213	131	650	535
SR	SNAKE RIVER	5	4	0	0	17	14	30	9	0	0	403	291	7	2	39	48	72	41
ST	SOUTH TEXAS	33	31	8	5	571	694	366	449	8	4	1,764	1,546	36	31	489	426	790	780
US	USA SWIMMING	0	0	0	0	0	0	1	0	1	0	7	12	0	0	3	2	4	6
UT	UTAH	3	6	3	1	54	76	39	56	5	4	1,108	1,036	5	8	93	80	539	508
VA	VIRGINIA	70	56	3	3	139	112	64	54	5	7	1,845	1,443	23	25	233	180	1,210	1,049
WI	WISCONSIN	10	8	4	4	93	105	62	28	2	1	2,639	1,464	5	10	186	119	1,245	768
WT	WEST TEXAS	8	5	0	0	10	18	23	31	0	1	170	127	1	0	24	15	140	130
wv	WEST VIRGINIA	1	1	0	0	4	11	1	2	0	1	156	90	1	1	7	6	104	86
WY	WYOMING	1	1	2	2	3	8	18	5	1	0	532	400	3	3	26	27	293	226
	TOTAL	2,741	2,100	325	253	12,748	15,734	6,054	5,543	286	242	82,995	62,258	1,982	1,810	11,832	9,494	59,964	50,976
A	% OF TOTAL YEAR-ROUND ATHLETES (327,337)	.8%	.6%	.1%	.1%	3.9%	4.8%	1.8%	1.7%	.1%	.1%	25.4%	19%	.6%	.6%	3.6%	2.9%	18.3%	15.6%

NOTE: 34% of athletes did not respond to the ethnicity question on their registration form. Response to this question is not mandatory.

Flex Athlete Membership

All Flex athletes join USA Swimming through their Local Swimming Committee (LSC), one of 59 local organizations responsible for administering USA Swimming activities in a defined geographical area. Within each LSC, a designated Registration/Membership Chair is responsible for providing athlete registration information and applications to all interested individuals.

Flex athlete membership is for a calendar year period (January

- December). New athlete memberships processed on or after September 1 are valid through December 31 of the following year. Flex membership is optional for all LSCs and clubs; they are not required to offer it.

Flex athlete membership provides liability and secondary accident medical insurance coverage.

NEWS/RENEWS – 2019 FLEX ATHLETE MEMBERSHIP

LSC CODE	LSC NAME	NEW FLEX	RENEW FLEX	TOTAL FLEX	NEW UPGRADES	RENEW UPGRADES	TOTAL UPGRADES
AD	ADJBONDACK	110	115	225	11		16
AD	ADIRONDACK	95	115	225	11	5	16
AK	ALASKA	460		100 713	0	0	
AM	ALLEGHENY MOUNTAIN ARKANSAS	406	253 110	516	44	18	62 53
AR					35	18	
AZ	ARIZONA	47	4	51	4	0	4
BD	BORDER	93	3	96	8	1	9
CA	SOUTHERN CALIFORNIA	1,528	659	2,187	190	59	249
СС	CENTRAL CALIFORNIA	164	51	215	23	4	27
СО	COLORADO	409	199	608	24	23	47
СТ	CONNECTICUT						
FG	FLORIDA GOLD COAST	106	34	140	9	2	11
FL	FLORIDA	1,098	431	1,529	68	98	166
GA	GEORGIA	364	151	515	65	33	98
GU	GULF	951	541	1,492	114	55	169
н	HAWAIIAN	191	76	267	9	1	10
IA	IOWA	160	82	242	35	20	55
IE	INLAND EMPIRE	87	44	131	8	13	21
IL	ILLINOIS	206	81	287	16	3	19
IN	INDIANA	815	402	1,217	146	183	329
KY	KENTUCKY	137	56	193	10	5	15
LA	LOUISIANA	215	66	281	16	2	18
LE	LAKE ERIE	274	116	390	22	20	42
MA	MIDDLE ATLANTIC	644	231	875	46	19	65
MD	MARYLAND	262	36	298	25	1	26
ME	MAINE	27	27	54	6	0	6
MI	MICHIGAN						
MN	MINNESOTA						
MR	METROPOLITAN	173	68	241	2	0	2
MS	MISSISSIPPI						
MT	MONTANA	11	10	21	5	1	6

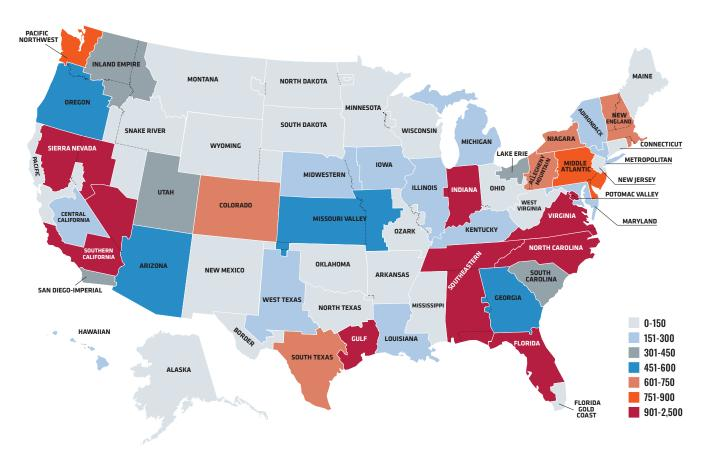


NEWS/RENEWS – 2019 FLEX ATHLETE MEMBERSHIP

LSC CODE	LSC NAME	NEW FLEX	RENEW FLEX	TOTAL FLEX	NEW UPGRADES	RENEW UPGRADES	TOTAL UPGRADES
MV	MISSOURI VALLEY	395	124	519	38	30	68
MW	MIDWESTERN	104	53	157	5	2	7
NC	NORTH CAROLINA	1,019	410	1,429	115	96	211
ND	NORTH DAKOTA	49	16	65	3	6	9
NE	NEW ENGLAND	400	254	654	58	81	139
NI	NIAGARA	386	228	614	55	32	87
NJ	NEW JERSEY	3	0	3	22	2	24
NM	NEW MEXICO						
NT	NORTH TEXAS						
ОН	ОНІО	-1	0	-1	0	0	0
ок	OKLAHOMA	80	42	122	20	156	176
OR	OREGON	313	178	491	28	16	44
OZ	OZARK	78	24	102	0	0	0
PC	PACIFIC	0	-2	-2	0	0	0
PN	PACIFIC NORTHWEST	501	397	898	17	24	41
PV	POTOMAC VALLEY	472	477	949	135	110	245
sc	SOUTH CAROLINA	168	22	190	36	17	53
SD	SOUTH DAKOTA	2	0	2	0	0	0
SE	SOUTHEASTERN	1,043	618	1,661	88	202	290
SI	SAN DIEGO-IMPERIAL	218	89	307	6	4	10
SN	SIERRA NEVADA	889	509	1,398	114	71	185
SR	SNAKE RIVER	206	122	328	26	23	49
ST	SOUTH TEXAS	509	221	730	44	30	74
UT	UTAH	277	68	345	27	4	31
VA	VIRGINIA	676	237	913	76	27	103
WI	WISCONSIN						
WT	WEST TEXAS	150	66	216	2	9	11
wv	WEST VIRGINIA	32	27	59	3	2	5
WY	WYOMING	71	76	147	8	22	30
TOTAL		17,073	8,107	25,180	1,867	1,550	3,417

Upgrades are when a new or renewed athlete upgrades from Flex to Premium in the same registration period (September – December of the following year).

2019 FLEX MEMBERSHIP BY LSC



NEWS/RENEWS BY AGE GROUPS – 2019 FLEX ATHLETE MEMBERSHIP

AGE	NEW Female	RENEW Female	TOTAL Female	% OF TOTAL Athletes	NEW Male	RENEW Male	TOTAL Male	% OF TOTAL Athletes	GRAND TOTAL	% OF TOTAL Athletes
8 & UNDER	3,043	523	3,565	14.2%	2,843	438	3,281	13.0%	6,847	27.2%
9	1,261	377	1,637	6.5%	1,096	344	1,440	5.7%	3,079	12.2%
10	1,199	444	1,644	6.5%	1,051	406	1,457	5.8%	3,103	12.3%
11	981	437	1,418	5.6%	931	430	1,361	5.4%	2,780	11.0%
12	724	410	1,134	4.5%	683	396	1,076	4.3%	2,210	8.8%
13	563	427	990	3.9%	581	390	971	3.9%	1,965	7.8%
14	381	377	758	3.0%	415	342	757	3.0%	1,515	6.0%
15	275	389	664	2.6%	275	322	597	2.4%	1,262	5.0%
16	205	351	556	2.2%	197	257	454	1.8%	1,011	4.0%
17	109	306	415	1.6%	114	207	321	1.3%	736	2.9%
18	48	205	253	1.0%	69	187	256	1.0%	509	2.0%
19 & OVER	11	72	83	0.3%	18	73	91	0.4%	174	0.7%
TOTAL	8,800	4,318	13,118	52.1%	8,273	3,789	12,062	47.9%	25,180	

New membership is defined as someone who has not been registered since 1994. Renewed membership is defined as someone who prior to registering for 2019 had been registered as any membership type in any year since 1994. Ages are calculated as of December 31, 2019. The average age of a seasonal athlete is 11.

2019 FLEX ATHLETE MEMBERS WHO WERE PREMIUM, OUTREACH OR SEASONAL IN 2018

LSC CODE	LSC NAME	PREMIUM	OUTREACH	SEASONAL	TOTAL
AD	ADIRONDACK	76		6	82
AK	ALASKA	3			3
AM	ALLEGHENY MOUNTAIN	174	2	31	207
AR	ARKANSAS	1			1
AZ	ARIZONA	55	2	8	65
BD	BORDER	3			3
CA	SOUTHERN CALIFORNIA	376	21	141	538
СС	CENTRAL CALIFORNIA	19		2	21
СО	COLORADO	101		32	133
FG	FLORIDA GOLD COAST	9		5	14
FL	FLORIDA	213	5	94	312
GA	GEORGIA	61		65	126
GU	GULF	277	6	151	434
HI	HAWAIIAN	48		13	61
IA	IOWA	43		20	63
IE	INLAND EMPIRE	31	1	8	40
IL	ILLINOIS	59	3	1	63
IN	INDIANA	229	1	99	329
KY	KENTUCKY	41	1	1	43
LA	LOUISIANA	44		7	51
LE	LAKE ERIE	50		30	80
MA	MIDDLE ATLANTIC	178			178
MD	MARYLAND	27			27
ME	MAINE	10		7	17
MR	METROPOLITAN	61			61
MT	MONTANA	9			9
MV	MISSOURI VALLEY	77	1	13	91
MW	MIDWESTERN	36		8	44
NC	NORTH CAROLINA	284	3	16	303
ND	NORTH DAKOTA	7		5	12
NE	NEW ENGLAND	214			214
NI	NIAGARA	165		17	182
ОК	OKLAHOMA	37			37
OR	OREGON	117	7	24	148
OZ	OZARK	11		13	24
PN	PACIFIC NORTHWEST	290	1	57	348
PV	POTOMAC VALLEY	386	2	2	390
SC	SOUTH CAROLINA	15		5	20
SE	SOUTHEASTERN	420	1	63	484
SI	SAN DIEGO-IMPERIAL	44	4	12	60
SN	SIERRA NEVADA	206	1	175	382
SR	SNAKE RIVER	73		24	97
ST	SOUTH TEXAS	139		28	167
UT	UTAH	34		19	53
VA	VIRGINIA	159		17	176
WT	WEST TEXAS	57			57
WV	WEST VIRGINIA	20			20
WY	WYOMING	50		6	56
TOTAL		5,039	62	1,225	6,326

2019 FLEX ATHLETE MEMBERS WITH A DISABILITY

Athletes are asked, but not mandated, to provide disability information on the registration form.

		BLINI Visually	D OR Impaired	DEAI Hard of	F OR Hearing		SICAL BILITY		NITIVE BILITY	NO. OF
LSC CODE	LSC NAME	FEMALE	MALE	FEMALE	MALE	FEMALE	MALE	FEMALE	MALE	ATHLETES
AD	ADIRONDACK	0	1	0	2	0	0	0	1	3
AK	ALASKA	0	0	0	0	0	0	0	0	0
AM	ALLEGHENY MOUNTAIN	0	1	1	0	0	1	2	4	8
AR	ARKANSAS	0	0	0	0	0	0	1	0	1
AZ	ARIZONA	2	2	2	1	0	0	3	5	15
BD	BORDER	0	0	0	0	0	0	0	0	0
CA	SOUTHERN CALIFORNIA	0	1	2	0	2	2	4	13	20
СС	CENTRAL CALIFORNIA	0	0	0	0	0	0	0	3	3
со	COLORADO	0	1	2	0	3	1	3	6	16
СТ	CONNECTICUT	0	0	0	0	0	0	0	0	0
FG	FLORIDA GOLD COAST	0	0	0	0	0	0	0	0	0
FL	FLORIDA	1	1	1	3	4	1	2	11	21
GA	GEORGIA	1	1	0	0	0	0	2	5	9
GU	GULF	2	3	0	2	2	4	3	6	20
н	HAWAIIAN	0	0	1	2	0	0	0	2	5
IA	IOWA	0	0	1	1	1	0	0	1	4
IE	INLAND EMPIRE	0	0	0	0	2	0	1	2	4
IL	ILLINOIS	0	0	0	0	0	1	0	0	1
IN	INDIANA	0	2	4	0	0	2	3	1	12
KY	KENTUCKY	0	0	1	0	0	0	0	1	2
LA	LOUISIANA	0	0	0	0	1	0	0	1	2
LE	LAKE ERIE	1	1	4	0	1	1	1	5	11
MA	MIDDLE ATLANTIC	2	1	0	1	2	0	3	3	11
MD	MARYLAND	0	0	0	0	1	1	1	2	5
ME	MAINE	0	0	0	0	0	0	0	1	1
MI	MICHIGAN	0	0	0	0	0	0	0	0	0
MN	MINNESOTA	0	0	0	0	0	0	0	0	0
MR	METROPOLITAN	0	0	0	1	0	0	0	1	2
MS	MISSISSIPPI	0	0	0	0	0	0	0	0	0
MT	MONTANA	0	0	0	0	1	0	0	0	1

2019 FLEX ATHLETE MEMBERS WITH A DISABILITY

Athletes are asked, but not mandated, to provide disability information on the registration form.

		BLIN Visually	D OR Impaired	DEA Hard of		PHYS Disai	SICAL BILITY		IITIVE BILITY	NO. OF
LSC CODE	LSC NAME	FEMALE	MALE	FEMALE	MALE	FEMALE	MALE	FEMALE	MALE	ATHLETES
MV	MISSOURI VALLEY	0	0	0	1	1	1	2	2	7
MW	MIDWESTERN	0	2	0	0	0	0	1	1	3
NC	NORTH CAROLINA	2	1	1	1	1	0	4	4	14
ND	NORTH DAKOTA	0	0	0	0	0	1	0	0	1
NE	NEW ENGLAND	0	0	1	0	2	1	1	0	4
NI	NIAGARA	0	0	3	1	0	0	0	3	7
NJ	NEW JERSEY	0	0	0	0	0	0	0	0	0
NM	NEW MEXICO	0	0	0	0	0	0	0	0	0
NT	NORTH TEXAS	0	0	0	0	0	0	0	0	0
ОН	ОНІО	0	0	0	0	0	0	0	0	0
ОК	OKLAHOMA	0	0	0	0	0	0	0	1	1
OR	OREGON	0	0	0	1	2	3	0	2	8
OZ	OZARK	0	0	0	0	0	0	0	0	0
PC	PACIFIC	0	0	0	0	0	0	0	0	0
PN	PACIFIC NORTHWEST	1	1	3	0	5	4	3	7	21
PV	POTOMAC VALLEY	3	0	4	1	2	2	2	3	15
sc	SOUTH CAROLINA	0	0	0	0	0	0	0	1	1
SD	SOUTH DAKOTA	0	0	0	0	0	0	0	0	0
SE	SOUTHEASTERN	1	1	0	1	3	0	4	9	19
SI	SAN DIEGO-IMPERIAL	2	0	1	0	2	0	1	1	7
SN	SIERRA NEVADA	4	1	5	2	2	3	2	8	25
SR	SNAKE RIVER	0	0	1	0	0	0	2	3	6
ST	SOUTH TEXAS	1	0	0	0	0	2	2	4	8
UT	UTAH	1	3	0	0	1	0	0	1	6
VA	VIRGINIA	1	1	1	0	1	1	1	5	11
WI	WISCONSIN	0	0	0	0	0	0	0	0	0
WT	WEST TEXAS	0	0	0	0	0	0	2	1	3
wv	WEST VIRGINIA	0	0	0	0	0	0	0	0	0
WY	WYOMING	0	0	0	0	1	0	1	0	2
TOTAL		25	25	39	21	43	32	57	130	346

2019 FLEX ATHLETE MEMBERSHIP — ETHNICITY

Athletes are asked, but not mandated, to provide ethnicity information on the registration form.

		AFRI Amer Or b	ICAN	AMER. I Alaska	ND. AND Native	ASI	AN	HISPAI Lat		NATIVE H OTHER F	AW. AND Pac. ISL.	WH	ITE	OTH	IER	MIX	(ED	NO RES	PONSE
LSC CODE	LSC NAME	FEMALE	MALE	FEMALE	MALE	FEMALE	MALE	FEMALE	MALE	FEMALE	MALE	FEMALE	MALE	FEMALE	MALE	FEMALE	MALE	FEMALE	MALE
AD	ADIRONDACK	0	0	0	0	0	1	0	1	0	0	48	42	0	0	6	3	80	44
AK	ALASKA	0	0	0	0	0	0	0	0	0	0	12	9	0	1	3	0	46	31
AM	ALLEGHENY MOUNTAIN	1	0	0	0	23	18	3	5	0	1	246	200	4	1	15	5	107	83
AR	ARKANSAS	1	0	0	0	0	2	1	2	0	0	15	11	0	0	1	0	7	11
AZ	ARIZONA	0	3	2	0	10	20	6	4	0	0	137	88	0	1	17	15	108	105
BD	BORDER	0	0	0	1	0	0	3	7	0	0	3	3	0	0	1	2	37	38
CA	SOUTHERN CALIFORNIA	6	9	1	1	77	84	48	55	5	2	257	175	8	7	81	53	651	665
СС	CENTRAL CALIFORNIA	0	0	0	0	5	10	3	10	0	0	42	46	2	2	13	18	24	38
со	COLORADO	1	2	1	0	5	5	14	6	0	0	151	122	4	2	23	16	140	122
СТ	CONNECTICUT	0	0	0	0	0	0	0	0	0	0	0	1	0	0	0	0	0	0
FG	FLORIDA GOLD COAST	2	2	0	0	0	1	7	13	0	0	8	5	1	1	0	0	38	61
FL	FLORIDA	12	10	0	2	27	31	33	34	0	0	314	264	2	3	33	44	378	340
GA	GEORGIA	20	11	0	0	6	4	4	3	0	0	94	84	2	2	9	12	132	129
GU	GULF	31	26	0	1	90	125	76	90	0	2	278	258	16	15	66	34	184	200
н	HAWAIIAN	0	0	1	0	12	14	0	1	3	4	17	9	3	0	24	17	85	82
IA	IOWA	2	0	0	0	6	5	2	4	0	0	82	48	1	0	6	2	42	45
IE	INLAND EMPIRE	0	0	0	0	1	4	2	3	0	0	48	30	1	0	4	5	15	19
IL	ILLINOIS	2	0	0	0	7	7	3	7	0	1	31	29	3	0	4	1	97	97
IN	INDIANA	8	7	0	2	25	29	18	15	0	0	398	307	7	2	18	20	197	164
KY	KENTUCKY	2	1	0	0	4	3	1	1	0	0	57	43	0	3	2	2	31	44
LA	LOUISIANA	7	6	1	0	8	6	3	4	0	0	29	36	0	0	4	1	103	71
LE	LAKE ERIE	1	3	1	0	17	19	4	4	0	0	91	84	4	1	4	2	85	69
MA	MIDDLE ATLANTIC	3	7	0	1	52	49	8	11	0	1	218	180	1	3	17	13	146	163
MD	MARYLAND	10	7	0	0	14	14	1	8	0	0	88	83	0	0	11	10	28	25
ME	MAINE	0	0	0	0	1	0	1	0	0	0	26	19	0	1	1	0	2	5
МІ	MICHIGAN	0	0	0	0	0	0	0	0	0	0	1	0	0	0	0	1	0	0
MR	METROPOLITAN	1	2	0	0	8	13	2	1	0	0	48	57	6	1	10	10	47	34
МТ	MONTANA	0	0	0	0	0	0	0	0	1	0	9	4	0	0	0	0	3	5
MV	MISSOURI VALLEY	4	4	0	0	17	13	0	2	0	0	119	115	1	0	10	5	134	94
MW	MIDWESTERN	0	0	0	0	4	4	2	2	0	0	39	30	0	0	1	1	33	40

2019 FLEX ATHLETE MEMBERSHIP — ETHNICITY

Athletes are asked, but not mandated, to provide ethnicity information on the registration form.

		AFRI Amer Or b	RICAN		ND. AND Native	ASI	IAN	HISPA Lat		NATIVE H OTHER I	IAW. AND Pac. ISL.	WF	IITE	OTI	HER	MD	(ED	NO RES	SPONSE
LSC CODE	LSC NAME	FEMALE	MALE	FEMALE	MALE	FEMALE	MALE	FEMALE	MALE	FEMALE	MALE	FEMALE	MALE	FEMALE	MALE	FEMALE	MALE	FEMALE	MALE
NC	NORTH CAROLINA	9	10	1	0	21	19	9	7	1	0	221	179	5	10	11	16	503	407
NE	NEW ENGLAND	0	1	1	0	37	39	5	6	0	0	157	105	8	5	13	15	144	121
NI	NIAGARA	7	5	0	0	15	15	5	2	0	1	188	167	1	1	8	11	80	105
NM	NEW JERSEY	0	0	0	0	0	0	0	0	0	0	1	0	0	0	0	0	1	1
NT	NORTH TEXAS	0	0	0	0	0	1	0	0	0	0	1	0	0	0	0	0	0	0
ОН	оню	0	0	0	0	0	0	0	0	0	0	1	0	0	0	0	0	0	0
ОК	OKLAHOMA	0	1	1	4	5	7	2	3	0	0	30	27	0	0	8	3	17	14
OR	OREGON	2	0	5	1	16	11	7	6	0	0	134	85	1	4	12	8	114	82
OZ	OZARK	0	0	0	0	1	3	0	0	0	0	20	12	0	1	0	0	33	32
PC	PACIFIC	0	0	0	0	0	1	0	0	0	0	0	0	0	0	0	0	1	2
PN	PACIFIC NORTHWEST	4	1	2	0	37	50	5	4	1	0	206	163	8	5	37	25	179	170
PV	POTOMAC VALLEY	8	6	1	1	44	73	10	8	0	0	176	161	8	5	33	27	200	186
sc	SOUTH CAROLINA	0	3	1	1	3	1	0	0	0	0	46	41	2	1	3	2	43	43
SD	SOUTH DAKOTA	0	0	0	0	0	0	0	0	0	0	1	0	0	0	0	0	0	1
SE	SOUTHEAST- ERN	11	10	0	0	36	42	13	9	0	0	309	328	9	12	24	19	393	444
SI	SAN DIEGO- IMPERIAL	1	1	0	1	6	4	17	16	0	0	46	51	0	0	10	21	61	75
SN	SIERRA NEVADA	6	3	0	1	47	63	13	13	1	1	200	156	3	5	54	46	395	386
SR	SNAKE RIVER	0	1	0	0	2	3	4	5	0	0	147	91	0	0	10	7	34	26
ST	SOUTH TEXAS	1	0	0	0	7	18	69	101	0	3	109	113	1	3	37	37	108	125
UT	UTAH	0	0	1	0	1	2	2	1	0	3	115	114	0	0	1	5	61	40
VA	VIRGINIA	20	17	0	1	23	34	13	15	1	3	245	258	2	8	25	28	121	94
WI	WISCONSIN	0	0	0	0	0	0	0	0	0	0	0	0	0	0	0	1	0	0
WT	WEST TEXAS	0	1	0	0	0	0	3	2	0	0	6	3	0	0	1	1	102	90
wv	WEST VIRGINIA	0	0	0	0	1	0	0	0	0	0	19	8	0	0	1	0	18	12
WY	WYOMING	0	1	0	1	1	0	3	2	0	0	47	54	0	0	3	2	18	14
	TOTAL	183	161	20	19	722	867	425	493	13	22	5,353	4,531	114	106	676	566	5,612	5,297
	% OF TOTAL FLEX ATHLETES (25,180)	.7%	.6%	.1%	.1%	2.9%	3.4%	1.7%	2%	.1%	.1%	21.3%	18%	.5%	.4%	2.7%	2.2%	22.3%	21%

NOTE: 43.3% of athletes did not respond to the ethnicity question on their registration form. Response to this question is not mandatory.





Seasonal Athlete Membership

SEASON 1 AND SEASON 2: At the option of the Local Swimming Committee (LSC), seasonal athlete membership may be offered for one or two periods of not more than 150 days per period. The beginning and ending dates of each seasonal period is determined by the LSC.

INDIVIDUAL SEASON: The LSC may also offer a seasonal membership for an unspecified but continuous period of not more than 150 days commencing on the date of registration.

An athlete can only register as a seasonal athlete for one period (Season 1, Season 2 or Individual Season) within a registration year. If they would like to extend their membership beyond the seasonal membership, they are required to change to Premium and pay the difference.

The seasonal membership program offers a competitive swimming program to those athletes who swim for only part of the year. They may compete in USA Swimming competitions below the Zone Championship level.

All seasonal athletes join USA Swimming through their LSC, one of 59 local organizations responsible for administering USA Swimming activities in a defined geographical area. Within each LSC, a designated Registration/ Membership Chair is responsible for providing athlete information and applications to all interested individuals.

Seasonal athlete membership provides liability and secondary accident medical insurance coverage for the designated period of the membership.

Number of LSCs with one seasonal membership type only:*

34

Number of LSCs with two or three seasonal membership types:**

20

Number of LSCs with no seasonal memberships:

*Season 1 or Season 2 or Individual Season

* Season 1 and/or Season 2 and/or Individual Season

SEASON 1 ATHLETE MEMBERSHIP 2018 VS. 2019

LSC CODE	LSC NAME	2018	2019	INC./DEC.
AD	ADIRONDACK	186	161	-25
AM	ALLEGHENY MOUNTAIN	137	100	-37
AR	ARKANSAS	82	84	2
AZ	ARIZONA	95	1	-94
CA	SOUTHERN CALIFORNIA	1,570	901	-669
СС	CENTRAL CALIFORNIA	19	5	-14
СО	COLORADO	1,254	1,083	-171
СТ	CONNECTICUT	458	347	-111
FG	FLORIDA GOLD COAST	124	69	-55
FL	FLORIDA	1,786	1,439	-347
GA	GEORGIA	144	134	-10
HI	HAWAIIAN	113	64	-49
IA	IOWA	1	265	264
IN	INDIANA	1,413	986	-427
KY	KENTUCKY	0	27	27
LA	LOUISIANA	26	11	-15
ME	MAINE	133	157	24
MN	MINNESOTA	1,124	939	-185
MW	MIDWESTERN	176	136	-40
ND	NORTH DAKOTA	97	88	-9
NI	NIAGARA	119	59	-60
NM	NEW MEXICO	105	103	-2
NT	NORTH TEXAS	112	153	41
ОН	OHIO	559	416	-143
ОК	OKLAHOMA	0	1	1
OR	OREGON	559	429	-130
PC	PACIFIC	1,132	977	-155
PN	PACIFIC NORTHWEST	2	0	-2
PV	POTOMAC VALLEY	33	13	-20
SC	SOUTH CAROLINA	51	31	-20
SD	SOUTH DAKOTA	0	20	20
SE	SOUTHEASTERN	250	269	19
SI	SAN DIEGO-IMPERIAL	399	189	-210
SN	SIERRA NEVADA	377	60	-317
SR	SNAKE RIVER	102	33	-69
ST	SOUTH TEXAS	306	116	-190
UT	UTAH	26	26	0
VA	VIRGINIA	167	78	-89
WI	WISCONSIN	397	356	-41
WV	WEST VIRGINIA	5	5	0
WY	WYOMING	7	8	49
TOTAL		13,746	10,389	-3,357

SEASON 2 ATHLETE MEMBERSHIP 2018 VS. 2019

LSC CODE	LSC NAME	2018	2019	INC./DEC.
AM	ALLEGHENY MOUNTAIN	69	0	-69
AZ	ARIZONA	225	169	-56
BD	BORDER	60	42	-18
СС	CENTRAL CALIFORNIA	67	0	-67
СО	COLORADO	113	101	-12
GA	GEORGIA	383	170	-213
LA	LOUISIANA	123	77	-46
ME	MAINE	62	54	-8
MS	MISSISSIPPI	39	39	0
MV	MISSOURI VALLEY	2,212	2,344	132
ND	NORTH DAKOTA	116	77	-39
ОН	ОНІО	292	334	42
ОК	OKLAHOMA	35	7	-28
OZ	OZARK	76	65	-11
PC	PACIFIC	1,181	1,152	-29
PN	PACIFIC NORTHWEST	443	188	-255
SD	SOUTH DAKOTA	111	300	189
SE	SOUTHEASTERN	153	79	-74
SN	SIERRA NEVADA	832	338	-494
SR	SNAKE RIVER	1	0	-1
UT	UTAH	260	157	-103
TOTAL		6,853	5,693	-1,160

INDIVIDUAL SEASON ATHLETE MEMBERSHIP 2018 VS. 2019

LSC CODE	LSC NAME	2018	2019	INC./DEC.
AK	ALASKA	74	71	-3
СС	CENTRAL CALIFORNIA	23	17	-6
GU	GULF	739	243	-496
IA	IOWA	854	496	-358
IE	INLAND EMPIRE	125	72	-53
KY	KENTUCKY	93	0	-93
LE	LAKE ERIE	309	218	-91
MD	MARYLAND	32	17	-15
MI	MICHIGAN	600	586	-14
MT	MONTANA	73	57	-16
NC	NORTH CAROLINA	185	145	-40
ND	NORTH DAKOTA	11	0	-11
ОН	ОНІО	78	107	29
SD	SOUTH DAKOTA	301	0	-301
SE	SOUTHEASTERN	259	108	-151
SN	SIERRA NEVADA	354	469	115
SR	SNAKE RIVER	3	0	-3
WT	WEST TEXAS	37	38	1
wv	WEST VIRGINIA	10	2	-8
TOTAL		4,160	2,646	-1,514

NEWS/RENEWS BY AGE GROUPS -2019 SEASON 1 ATHLETE MEMBERSHIP

AGE	NEW FEMALE	RENEW FEMALE	TOTAL FEMALE	NEW MALE	RENEW MALE	TOTAL MALE	GRAND TOTAL
8 & UNDER	843	254	1,097	669	224	893	1,990
9	359	197	556	273	151	424	980
10	355	232	587	272	207	479	1,066
11	336	297	633	254	188	442	1,075
12	281	312	593	220	220	440	1,033
13	218	281	499	161	218	379	878
14	138	266	404	168	181	349	753
15	116	296	412	126	205	331	743
16	86	255	341	95	189	284	625
17	57	201	258	69	131	200	458
18	14	98	112	29	86	115	227
19 & OVER	14	292	306	19	236	255	561
TOTAL	2,817	2,981	5,798	2,355	2,236	4,591	10,389

New membership is defined as someone who has not been registered since 1994. Renewed membership is defined as someone who prior to registering for 2019 had been registered as any membership type in any year since 1994. Ages are calculated as of December 31, 2019.

2018 VS. 2019 SEASON 1 ATHLETE MEMBERSHIP

AGE	2018 FEMALE	2019 FEMALE	INC./DEC.	2018 MALE	2019 MALE	INC./DEC	2018 TOTAL F/M	2019 TOTAL F/M	INC. /DEC.
8 & UNDER	1,546	1,097	-449	1,289	893	-396	2,835	1,990	-845
9	791	556	-235	622	424	-198	1,413	980	-433
10	821	587	-234	646	479	-167	1,467	1,066	-401
11	839	633	-206	616	442	-174	1,455	1,075	-380
12	719	593	-126	562	440	-122	1,281	1,033	-248
13	593	499	-94	504	379	-125	1,097	878	-219
14	499	404	-95	463	349	-114	962	753	-209
15	517	412	-105	420	331	-89	937	743	-194
16	433	341	-92	344	284	-60	777	625	-152
17	309	258	-51	284	200	-84	593	458	-135
18	170	112	-58	135	115	-20	305	227	-78
19 & OVER	337	306	-31	287	255	-32	624	561	-63
TOTAL	7,574	5,798	-1,776	6,172	4,591	-1,581	13,746	10,389	-3,357

NEWS/RENEWS BY AGE GROUPS -2019 SEASON 2 ATHLETE MEMBERSHIP

AGE	NEW FEMALE	RENEW FEMALE	TOTAL FEMALE	NEW MALE	RENEW MALE	TOTAL MALE	GRAND TOTAL
8 & UNDER	433	248	681	301	189	490	1,171
9	167	196	363	111	161	272	635
10	154	208	362	142	167	309	671
11	124	262	386	111	160	271	657
12	80	220	300	85	161	246	546
13	73	204	277	77	141	218	495
14	52	170	222	52	136	188	410
15	53	139	192	31	124	155	347
16	27	117	144	28	90	118	262
17	23	93	116	13	74	87	203
18	6	59	65	13	44	57	122
19 & OVER	4	76	80	10	84	94	174
TOTAL	1,196	1,992	3,188	974	1,531	2,505	5,693

New membership is defined as someone who has not been registered since 1994. Renewed membership is defined as someone who prior to registering for 2019 had been registered as any membership type in any year since 1994. Ages are calculated as of December 31, 2019.

2018 VS. 2019 SEASON 2 ATHLETE MEMBERSHIP

AGE	2018 FEMALE	2019 FEMALE	INC./DEC.	2018 MALE	2019 MALE	INC. /DEC	2018 TOTAL F/M	2019 TOTAL F/M	INC. /DEC.
8 & UNDER	844	681	-163	728	490	-238	1,572	1,171	-401
9	428	363	-65	341	272	-69	769	635	-134
10	429	362	-67	322	309	-13	751	671	-80
11	441	386	-55	338	271	-67	779	657	-122
12	377	300	-77	295	246	-49	672	546	-126
13	350	277	-73	277	218	-59	627	495	-132
14	275	222	-53	210	188	-22	485	410	-75
15	218	192	-26	157	155	-2	375	347	-28
16	174	144	-30	123	118	-5	297	262	-35
17	121	116	-5	122	87	-35	243	203	-40
18	52	65	13	67	57	-10	119	122	3
19 & OVER	81	80	-1	83	94	11	164	174	10
TOTAL	3,790	3,188	-602	3,063	2,505	-558	6,853	5,693	-1,160

NEWS/RENEWS BY AGE GROUPS 2019 INDIVIDUAL SEASON ATHLETE MEMBERSHIP

AGE	NEW FEMALE	RENEW FEMALE	TOTAL FEMALE	NEW MALE	RENEW MALE	TOTAL MALE	GRAND TOTAL
8 & UNDER	158	47	205	116	32	148	353
9	88	52	140	74	52	126	266
10	105	66	171	72	51	123	294
11	90	75	165	59	60	119	284
12	80	79	159	50	48	98	257
13	65	63	128	55	60	115	243
14	45	60	105	42	50	92	197
15	29	64	93	32	53	85	178
16	18	61	79	23	78	101	180
17	9	47	56	23	48	71	127
18	6	30	36	9	23	32	68
19 & OVER	10	102	112	8	79	87	199
TOTAL	703	746	1,449	563	634	1,197	2,646

New membership is defined as someone who has not been registered since 1994. Renewed membership is defined as someone who prior to registering for 2019 had been registered as any membership type in any year since 1994. Ages are calculated as of December 31, 2019.

2018 VS. 2019 INDIVIDUAL SEASON ATHLETE MEMBERSHIP

AGE	2018 FEMALE	2019 FEMALE	INC./DEC.	2018 MALE	2019 MALE	INC. /DEC	2018 TOTAL F/M	2019 TOTAL F/M	INC. /DEC.
8 & UNDER	445	205	-240	333	148	-185	778	353	-425
9	253	140	-113	189	126	-63	442	266	-176
10	264	171	-93	220	123	-97	484	294	-190
11	242	165	-77	189	119	-70	431	284	-147
12	210	159	-51	154	98	-56	364	257	-107
13	198	128	-70	136	115	-21	334	243	-91
14	170	105	-65	114	92	-22	284	197	-87
15	145	93	-52	132	85	-47	277	178	-99
16	134	79	-55	129	101	-28	263	180	-83
17	94	56	-38	100	71	-29	194	127	-67
18	57	36	-21	42	32	-10	99	68	-31
19 & OVER	102	112	10	108	87	-21	210	199	-11
TOTAL	2,314	1,449	-865	1,846	1,197	-649	4,160	2,646	-1,514

NEWS/RENEWS BY AGE GROUPS 2019 COMBINED SEASONAL ATHLETE MEMBERSHIP

(includes Season 1, Season 2 and Individual Season)

AGE	NEW Female	RENEW Female	TOTAL Female	% OF TOTAL Athletes	NEW MALE	RENEW Male	TOTAL Male	% OF TOTAL Athletes	GRAND TOTAL	% OF TOTAL Athletes
8 & UNDER	1,434	549	1,983	10.6%	1,086	445	1,531	8.2%	3,514	18.8%
9	614	445	1,059	5.7%	458	364	822	4.4%	1,881	10.0%
10	614	506	1,120	6.0%	486	425	911	4.9%	2,031	10.8%
11	550	634	1,184	6.3%	424	408	832	4.4%	2,016	10.8%
12	441	611	1,052	5.6%	355	429	784	4.2%	1,836	9.8%
13	356	548	904	4.8%	293	419	712	3.8%	1,616	8.6%
14	235	496	731	3.9%	262	367	629	3.4%	1,360	7.3%
15	198	499	697	3.7%	189	382	571	3.0%	1,268	6.8%
16	131	433	564	3.0%	146	357	503	2.7%	1,067	5.7%
17	89	341	430	2.3%	105	253	358	1.9%	788	4.2%
18	26	187	213	1.1%	51	153	204	1.1%	417	2.2%
19 & OVER	28	470	498	2.7%	37	399	436	2.3%	934	5.0%
TOTAL	4,716	5,719	10,435	55.7%	3,892	4,401	8,293	44.3%	18,728	

New membership is defined as someone who has not been registered since 1994. Renewed membership is defined as someone who prior to registering for 2019 had been registered as any membership type in any year since 1994. Ages are calculated as of December 31, 2019. The average age of a seasonal athlete is 12.

2018 VS. 2019 COMBINED SEASONAL ATHLETE MEMBERSHIP

(includes Season 1, Season 2 and Individual Season)

AGE	2018 FEMALE	2019 FEMALE	INC./DEC.	2018 MALE	2019 MALE	INC. /DEC	2018 TOTAL F/M	2019 TOTAL F/M	INC. /DEC.
8 & UNDER	2,835	1,983	-852	2,350	1,531	-819	5,185	3,514	-1,671
9	1,472	1,059	-413	1,152	822	-330	2,624	1,881	-743
10	1,514	1,120	-394	1,188	911	-277	2,702	2,031	-671
11	1,522	1,184	-338	1,143	832	-311	2,665	2,016	-649
12	1,306	1,052	-254	1,011	784	-227	2,317	1,836	-481
13	1,141	904	-237	917	712	-205	2,058	1,616	-442
14	944	731	-213	787	629	-158	1,731	1,360	-371
15	880	697	-183	709	571	-138	1,589	1,268	-321
16	741	564	-177	596	503	-93	1,337	1,067	-270
17	524	430	-94	506	358	-148	1,030	788	-242
18	279	213	-66	244	204	-40	523	417	-106
19 & OVER	520	498	-22	478	436	-42	998	934	-64
TOTAL	13,678	10,435	-3,243	11,081	8,293	-2,788	24,759	18,728	-6,031

2019 SEASONAL ATHLETE MEMBERS WITH A DISABILITY

(includes Season 1, Season 2 and Individual Season)

Athletes are asked, but not mandated, to provide disability information on the registration form.

		BLIN Visually		DEAI Hard of	F OR Hearing	PHYS Disai	SICAL Bility	COGN Disai	IITIVE BILITY	NO 05
LSC CODE	LSC NAME	FEMALE	MALE	FEMALE	MALE	FEMALE	MALE	FEMALE	MALE	NO. OF Athletes
AD	ADIRONDACK	0	0	0	0	1	0	2	3	0
AK	ALASKA	0	0	0	0	0	0	0	0	0
AM	ALLEGHENY MOUNTAIN	0	0	0	0	0	0	0	0	0
AR	ARKANSAS	0	0	0	0	0	0	0	0	0
AZ	ARIZONA	0	0	0	0	0	0	0	0	0
BD	BORDER	0	0	0	0	0	0	0	1	1
CA	SOUTHERN CALIFORNIA	0	2	1	0	0	0	0	2	5
СС	CENTRAL CALIFORNIA	0	0	0	0	0	0	0	0	0
со	COLORADO	1	0	0	2	1	1	1	3	9
СТ	CONNECTICUT	0	2	0	0	2	0	1	0	5
FG	FLORIDA GOLD COAST	0	0	1	0	0	0	0	0	1
FL	FLORIDA	1	0	1	0	1	2	2	1	8
GA	GEORGIA	0	2	0	0	0	0	0	1	3
GU	GULF	0	0	0	1	0	0	0	1	2
н	HAWAIIAN	0	0	0	0	0	0	0	0	0
IA	IOWA	0	0	1	2	0	1	0	1	5
IE	INLAND EMPIRE	0	0	0	0	0	0	0	2	2
IL	ILLINOIS	0	0	0	0	0	0	0	0	0
IN	INDIANA	3	4	1	1	2	2	3	5	21
KY	KENTUCKY	0	0	0	0	0	0	0	0	0
LA	LOUISIANA	0	0	0	1	0	0	0	1	1
LE	LAKE ERIE	0	0	1	0	0	0	0	0	1
MA	MIDDLE ATLANTIC	0	0	0	0	0	0	0	0	0
MD	MARYLAND	0	0	0	0	0	0	0	0	0
ME	MAINE	0	0	0	1	1	0	0	2	4
MI	MICHIGAN	1	1	2	2	0	1	1	1	9
MN	MINNESOTA	0	0	0	2	1	0	6	4	13
MR	METROPOLITAN	0	0	0	0	0	0	0	0	0
MS	MISSISSIPPI	0	0	0	0	0	2	0	0	2
MT	MONTANA	0	0	0	0	0	0	0	0	0

2019 SEASONAL ATHLETE MEMBERS WITH A DISABILITY

(includes Season 1, Season 2 and Individual Season)

Athletes are asked, but not mandated, to provide disability information on the registration form.

		BLIN Visually		DEA Hard of	F OR Hearing	PHYS Disai		COGI Disa	NITIVE BILITY	NO. OF
LSC CODE	LSC NAME	FEMALE	MALE	FEMALE	MALE	FEMALE	MALE	FEMALE	MALE	ATHLETES
MV	MISSOURI VALLEY	2	2	1	1	0	2	1	2	9
MW	MIDWESTERN	1	0	0	0	0	0	0	1	2
NC	NORTH CAROLINA	0	0	0	1	0	0	0	0	1
ND	NORTH DAKOTA	0	0	0	0	0	0	0	0	0
NE	NEW ENGLAND	0	0	0	0	0	0	0	0	0
NI	NIAGARA	0	0	0	0	0	0	0	0	0
NJ	NEW JERSEY	0	0	0	0	0	0	0	0	0
NM	NEW MEXICO	1	1	0	0	1	0	0	1	4
NT	NORTH TEXAS	0	0	1	0	0	0	1	1	3
ОН	ОНІО	1	1	3	1	0	2	2	1	10
ОК	OKLAHOMA	0	0	0	0	0	0	0	0	0
OR	OREGON	0	0	0	2	0	1	1	0	4
OZ	OZARK	0	0	0	0	0	0	0	0	0
PC	PACIFIC	2	2	1	2	0	1	0	3	11
PN	PACIFIC NORTHWEST	0	0	0	0	0	0	1	0	1
PV	POTOMAC VALLEY	0	0	0	0	0	0	0	0	0
SC	SOUTH CAROLINA	0	0	0	0	0	0	0	0	0
SD	SOUTH DAKOTA	0	0	1	0	0	1	0	2	4
SE	SOUTHEASTERN	0	0	2	1	1	2	0	1	6
SI	SAN DIEGO-IMPERIAL	1	0	0	0	0	0	1	0	2
SN	SIERRA NEVADA	3	4	2	2	3	0	1	4	19
SR	SNAKE RIVER	0	0	0	0	1	0	0	0	1
ST	SOUTH TEXAS	0	0	0	0	0	0	1	0	1
UT	UTAH	1	0	0	0	0	0	0	1	2
VA	VIRGINIA	0	0	0	0	0	0	0	0	0
WI	WISCONSIN	0	0	1	0	0	0	0	1	2
WT	WEST TEXAS	1	0	2	1	0	0	1	0	5
wv	WEST VIRGINIA	0	0	0	0	0	0	0	0	0
WY	WYOMING	0	0	0	0	0	0	0	1	1
TOTAL	·	19	21	22	23	15	18	24	46	183

2019 SEASONAL ATHLETE MEMBERSHIP – ETHNICITY

(includes Season 1, Season 2 and Individual Season)

Athletes are asked, but not mandated, to provide ethnicity information on the registration form.

			ICAN RICAN SLACK		ND. AND Native	ASI	AN	HISPAI Lat			IAW. AND Pac. ISL.	Wŀ	IITE	ОТІ	HER	MIX	ED	NO RES	PONSE
LSC CODE	LSC NAME	FEMALE	MALE	FEMALE	MALE	FEMALE	MALE	FEMALE	MALE	FEMALE	MALE	FEMALE	MALE	FEMALE	MALE	FEMALE	MALE	FEMALE	MALE
AD	ADIRONDACK	0	0	0	0	6	7	0	1	0	0	41	25	0	1	4	1	44	31
AK	ALASKA	0	0	1	0	0	2	0	1	0	0	13	9	0	0	2	3	27	13
AM	ALLEGHENY MOUNTAIN	0	0	0	0	1	7	1	1	0	0	33	20	0	0	1	0	23	13
AR	ARKANSAS	1	0	0	0	4	5	2	5	0	0	25	15	0	0	1	0	12	14
AZ	ARIZONA	0	3	0	1	7	6	10	10	2	0	48	31	1	2	13	7	18	11
BD	BORDER	0	0	0	0	0	0	6	10	0	0	2	0	0	0	2	1	10	11
CA	SOUTHERN CALIFORNIA	7	2	0	2	42	73	40	25	2	0	115	111	2	3	41	29	194	213
СС	CENTRAL CALIFORNIA	1	1	0	0	1	0	0	0	0	0	2	6	0	0	0	0	7	4
со	COLORADO	4	4	0	0	6	4	23	11	0	0	291	195	2	1	24	19	336	264
СТ	CONNECTICUT	2	3	0	0	7	8	4	2	0	0	75	71	2	1	11	10	71	80
FG	FLORIDA GOLD COAST	0	1	0	0	1	0	2	8	0	0	7	8	0	0	3	3	14	22
FL	FLORIDA	8	9	0	1	12	13	14	10	0	0	402	273	1	6	17	28	360	285
GA	GEORGIA	6	8	0	0	8	7	3	2	0	0	66	48	0	0	7	7	87	55
GU	GULF	3	5	0	0	8	17	10	7	0	0	42	43	0	1	6	8	48	45
ні	HAWAIIAN	0	0	0	0	3	3	0	0	0	1	15	9	1	2	4	2	15	9
IA	IOWA	2	2	0	0	5	19	2	4	0	0	214	197	0	1	14	17	152	132
IE	INLAND EMPIRE	0	0	0	0	1	1	0	0	0	0	35	12	2	1	7	2	6	5
IN	INDIANA	10	11	1	0	37	23	19	10	0	0	311	217	3	1	18	16	156	153
KY	KENTUCKY	0	0	0	0	0	5	0	0	0	0	8	3	0	0	0	2	2	7
LA	LOUISIANA	0	0	0	0	0	0	0	0	0	0	7	7	0	0	0	0	46	28
LE	LAKE ERIE	1	2	0	0	2	3	5	2	0	0	49	49	0	0	0	1	62	42
MD	MARYLAND	0	1	0	0	0	0	0	0	0	0	6	3	0	0	1	1	1	4
ME	MAINE	0	2	1	0	3	1	3	1	0	0	94	63	0	0	8	5	13	17
МІ	MICHIGAN	6	4	0	4	17	12	0	1	0	0	165	123	0	1	10	11	119	113
MN	MINNESOTA	2	1	0	0	17	17	1	2	0	0	306	173	2	3	11	13	253	138
MS	MISSISSIPPI	2	1	0	0	1	0	0	0	0	0	14	10	0	0	0	1	8	2
МТ	MONTANA	0	0	0	0	0	0	0	0	0	0	6	15	0	0	0	0	24	12
MV	MISSOURI VALLEY	2	5	2	1	4	2	14	14	0	0	412	264	0	0	18	14	875	717
MW	MIDWESTERN	0	1	0	0	0	0	0	0	0	0	31	22	0	0	5	0	45	32

2019 SEASONAL ATHLETE MEMBERSHIP – ETHNICITY

(includes Season 1, Season 2 and Individual Season)

Athletes are asked, but not mandated, to provide ethnicity information on the registration form.

		AFR Amef Or B	RICAN	AMER. I Alaska	ND. AND Native	ASI	IAN	HISPAI Lat	NIC OR INO		IAW. AND Pac. ISL.	WH	IITE	ОТІ	HER	MIX	ŒD	NO RES	PONSE
LSC CODE	LSC NAME	FEMALE	MALE	FEMALE	MALE	FEMALE	MALE	FEMALE	MALE	FEMALE	MALE	FEMALE	MALE	FEMALE	MALE	FEMALE	MALE	FEMALE	MALE
NC	NORTH CAROLINA	2	0	0	0	0	1	1	0	0	0	37	19	0	2	1	2	54	26
ND	NORTH DAKOTA	2	1	1	1	1	1	0	1	0	0	62	52	0	0	1	1	23	18
NI	NIAGARA	0	0	0	0	1	2	1	0	0	0	13	15	0	0	1	2	17	7
NM	NEW MEXICO	1	1	0	0	3	4	8	6	0	0	18	22	2	1	11	9	15	2
NT	NORTH TEXAS	0	2	0	0	8	15	5	2	0	0	40	39	1	0	3	3	19	16
ОН	ОНІО	1	4	1	1	9	5	2	6	0	2	323	209	4	4	20	25	130	111
ОК	OKLAHOMA	0	0	1	0	0	0	0	1	0	0	1	2	0	0	0	0	2	1
OR	OREGON	2	1	2	0	7	13	6	2	2	0	83	65	0	2	11	8	115	110
OZ	OZARK	2	1	0	0	3	2	0	0	0	0	11	14	0	0	1	1	17	13
РС	PACIFIC	3	1	4	0	103	118	65	33	3	3	290	220	3	6	74	71	628	504
PN	PACIFIC NORTHWEST	0	0	1	0	8	13	1	0	0	0	22	28	0	0	4	4	46	61
PV	POTOMAC VALLEY	0	0	0	0	1	1	0	0	0	0	2	3	0	0	0	0	1	5
sc	SOUTH CAROLINA	0	1	0	0	0	0	0	1	0	0	12	9	0	0	1	2	2	3
SD	SOUTH DAKOTA	0	1	4	4	0	1	1	0	0	0	98	57	0	1	2	4	95	52
SE	SOUTHEASTERN	1	2	0	0	3	0	5	3	0	0	97	65	0	0	3	4	144	129
SI	SAN DIEGO- IMPERIAL	0	0	0	1	2	7	7	5	0	0	47	28	1	2	16	12	30	31
SN	SIERRA NEVADA	3	3	2	1	7	11	6	15	0	2	150	118	0	3	45	28	261	212
SR	SNAKE RIVER	1	0	0	0	0	0	1	0	0	0	12	11	0	0	0	0	2	6
ST	SOUTH TEXAS	0	1	0	0	12	8	3	6	0	0	21	22	1	3	7	8	15	9
UT	UTAH	0	0	1	0	1	1	0	0	0	0	52	55	0	0	2	3	33	35
VA	VIRGINIA	0	0	0	0	2	1	1	0	0	0	24	17	0	0	6	4	12	11
WI	WISCONSIN	2	0	0	0	4	4	5	2	0	0	144	70	0	0	9	7	64	45
WT	WEST TEXAS	0	0	0	0	0	1	3	3	0	0	14	6	0	0	2	2	4	3
wv	WEST VIRGINIA	0	0	0	0	0	0	0	0	0	0	2	0	0	0	0	1	2	2
WY	WYOMING	0	0	0	1	0	0	1	1	0	0	22	12	0	0	0	1	11	9
TOTAI		77	85	22	18	368	444	281	214	9	8	4,432	3,180	28	48	448	403	4,770	3,893
SEAS	TOTAL DNAL Etes (18,728)	.4%	.5%	.1%	.1%	2%	2.4%	1.5%	1.1%	0%	0%	23.7%	17%	.1%	.3%	2.4%	2.2%	25.5%	20.8%

NOTE: 46.3% of athletes did not respond to the ethnicity question on their registration form. Response to this question is not mandatory.

Single-Meet Open Water **Athlete Membership**

At the option of the Local Swimming Committee (LSC), singlemeet open water athlete membership may be offered for the specific date(s) of an open water competition(s). The athlete must compete unattached. Single-meet open water athletes may compete in USA Swimming competitions below the Zone Championship level.

All single-meet open water athletes join USA Swimming through their LSC, one of 59 local organizations responsible for administering USA Swimming activities in a defined geographical area. Within each LSC, a designated Registration/Membership Chair is responsible for providing athlete information and applications to all interested individuals.

There is no limit to how many times an athlete can join as a single-meet open water member during a given registration year. Single-meet open water membership is valid for a period of three days.

Single-meet open water membership provides liability and secondary accident medical insurance coverage for the designated period of the membership.

2018 VS. 2019 SINGLE-MEET OPEN WATER ATHLETE MEMBERSHIP

LSC CODE	LSC NAME	2018	2019	INC./DEC.
AZ	ARIZONA	1	0	-1
CA	SOUTHERN CALIFORNIA	1	0	-1
со	COLORADO	11	0	-11
СТ	CONNECTICUT	21	13	-8
FL	FLORIDA	18	3	-15
GU	GULF	25	22	-3
MA	MIDDLE ATLANTIC	0	60	60
ME	MAINE	11	0	-11
MI	MICHIGAN	2	0	-2
MN	MINNESOTA	12	5	-7
MT	MONTANA	8	0	-8
NC	NORTH CAROLINA	39	45	6
NE	NEW ENGLAND	1	0	-1
NI	NIAGARA	11	1	-10
ОН	ОНІО	0	1	1
PC	PACIFIC	1	1	0
SC	SOUTH CAROLINA	31	0	-31
TOTAL		193	151	-42

For registration year 2019, number of LSCs with single-meet open water memberships – 9.

NEWS/RENEWS BY AGE GROUPS 2019 SINGLE-MEET OPEN WATER ATHLETE MEMBERSHIP

AGE	NEW FEMALE	RENEW FEMALE	TOTAL FEMALE	NEW MALE	RENEW MALE	TOTAL MALE	GRAND TOTAL
8 & UNDER	0	0	0	1	0	1	1
9	1	0	1	0	0	0	1
12	0	1	1	1	0	1	2
13	0	1	1	0	0	0	1
15	0	1	1	0	0	0	1
16	0	2	2	0	1	1	3
17	0	2	2	0	0	0	2
19 & OVER	30	38	68	38	34	72	140
TOTAL	31	45	76	40	35	75	151

New membership is defined as someone who has not been registered since 1994. Renewed membership is defined as someone who prior to registering for 2019 had been registered as any membership type in any year since 1994. Ages are calculated as of December 31, 2019.

2018 VS. 2019 SINGLE-MEET OPEN WATER ATHLETE MEMBERSHIP

AGE	2018 FEMALE	2019 FEMALE	INC./DEC.	2018 MALE	2019 MALE	INC. /DEC.	2018 TOTAL F/M	2019 TOTAL F/M	INC. /DEC.
8 & UNDER	2	0	-2	4	1	-3	6	1	-5
9	1	0	-1	0	0	0	1	1	0
10	1	0	-1	4	0	-4	5	0	-5
11	2	0	-2	1	0	-1	3	0	-3
12	1	1	0	0	1	1	1	2	1
13	1	1	0	0	0	0	1	1	0
14	0	0	0	2	0	-2	2	0	-2
15	0	1	1	0	0	0	0	1	1
16	0	2	2	0	0	0	0	3	3
17	0	2	2	1	0	-1	1	2	1
18	1	0	-1	0	0	0	1	0	-1
19 & OVER	93	38	-55	79	38	-41	172	140	-32
TOTAL	102	45	-57	91	40	-51	193	151	-42

2019 SINGLE-MEET OPEN WATER ATHLETE MEMBERS WITH A DISABILITY

Athletes are asked, but not mandated, to provide disability information on the registration form

			D OR Impaired		F OR Hearing	PHYS Disai			NITIVE BILITY	NO. OF
LSC CODE	LSC NAME	FEMALE	MALE	FEMALE	MALE	FEMALE	MALE	FEMALE	MALE	ATHLETES
NC	NORTH CAROLINA	0	0	1	0	0	0	0	0	1
TOTAL		0	0	1	0	0	0	0	0	1

2019 SINGLE-MEET MEMBERSHIP – ETHNICITY

Athletes are asked, but not mandated, to provide ethnicity information on the registration form.

		AFRI Amer Or B	ICAN	AMER. II Alaska	ND. AND Native	ASI	AN	HISPAI Lat		NATIVE H OTHER F		WH	IITE	OTH	IER	MI)	(ED	NO RES	SPONSE
LSC CODE	LSC NAME	FEMALE	MALE	FEMALE	MALE	FEMALE	MALE	FEMALE	MALE	FEMALE	MALE	FEMALE	MALE	FEMALE	MALE	FEMALE	MALE	FEMALE	MALE
СТ	CONNECTICUT	0	0	0	0	0	0	0	0	0	0	4	3	0	0	0	0	2	4
FL	FLORIDA	0	0	0	0	0	0	0	0	0	0	3	0	0	0	0	0	0	0
GU	GULF	0	0	0	0	0	2	0	1	0	0	3	4	0	0	2	1	3	6
MA	MIDDLE ATLANTIC	0	0	0	0	0	0	0	0	0	0	7	4	0	0	0	0	16	33
MN	MINNESOTA	0	0	0	0	0	0	0	0	0	0	2	2	0	0	0	0	1	0
NC	NORTH CAROLINA	0	1	0	0	1	0	0	0	0	0	27	8	0	0	0	0	3	5
NI	NIAGARA	0	0	0	0	0	0	0	0	0	0	0	0	0	0	0	0	0	1
ОН	ОНІО	0	0	0	0	0	0	0	0	0	0	0	0	0	0	0	0	1	0
PC	PACIFIC	0	0	0	0	0	0	0	0	0	0	0	0	1	0	0	0	0	0
TOTA	L	0	1	0	0	1	2	0	1	0	0	46	21	1	0	2	1	26	49
SEAS	F TOTAL Onal Etes (151)	0%	.7%	0%	0%	.7%	1.3%	0%	.7%	0%	0%	30.5%	13.9%	.7%	0%	1.3%	.7%	17.2%	32.5%

NOTE: 49.7% of athletes did not respond to the ethnicity question on their registration form. Response to this question is not mandatory.



Year-Round Club Membership

All clubs join USA Swimming through their Local Swimming Committee (LSC), one of 59 local organizations responsible for administering USA Swimming activities in a defined geographical area. Within each LSC, a designated Registration/Membership Chair is responsible for providing information and applications to all interested groups.

Year-round club membership is for a calendar year period (January - December). New club memberships processed on or after September 1 are valid through December 31 of the following year.

All USA Swimming registered year-round clubs have liability insurance coverage.

YEAR-ROUND CLUB MEMBERSHIP BY LSC – 2018 VS. 2019

LSC CODE	LSC NAME	2018	2019	INC./DEC.	LSC CODE	LSC NAME	2018	2019	INC./DEC.
AD	ADIRONDACK	33	32	-1	MV	MISSOURI VALLEY	45	48	3
AK	ALASKA	25	24	-1	MW	MIDWESTERN	30	33	3
AM	ALLEGHENY MOUNTAIN	51	51	0	NC	NORTH CAROLINA	81	84	3
AR	ARKANSAS	18	17	-1	ND	NORTH DAKOTA	15	15	0
AZ	ARIZONA	45	46	1	NE	NEW ENGLAND	102	104	2
BD	BORDER	8	8	0	NI	NIAGARA	77	77	0
CA	SOUTHERN CALIFORNIA	180	181	1	NJ	NEW JERSEY	78	77	-1
СС	CENTRAL CALIFORNIA	18	14	-4	NM	NEW MEXICO	25	23	-2
со	COLORADO	72	72	0	NT	NORTH TEXAS	30	27	-3
СТ	CONNECTICUT	72	69	-3	ОН	ОНІО	67	64	-3
FG	FLORIDA GOLD COAST	61	63	2	ОК	OKLAHOMA	19	20	1
FL	FLORIDA	96	99	3	OR	OREGON	63	64	1
GA	GEORGIA	63	61	-2	OZ	OZARK	29	32	3
GU	GULF	63	62	-1	PC	PACIFIC	127	126	-1
ні	HAWAIIAN	30	30	0	PN	PACIFIC NORTHWEST	57	56	-1
IA	IOWA	37	35	-2	PV	POTOMAC VALLEY	47	50	3
IE	INLAND EMPIRE	17	16	-1	sc	SOUTH CAROLINA	33	33	0
IL	ILLINOIS	123	120	-3	SD	SOUTH DAKOTA	17	18	1
IN	INDIANA	117	117	0	SE	SOUTHEASTERN	77	77	0
KY	KENTUCKY	30	27	-3	SI	SAN DIEGO-IMPERIAL	30	33	3
LA	LOUISIANA	26	26	0	SN	SIERRA NEVADA	49	50	1
LE	LAKE ERIE	36	38	2	SR	SNAKE RIVER	12	11	-1
MA	MIDDLE ATLANTIC	139	142	3	ST	SOUTH TEXAS	46	44	-2
MD	MARYLAND	44	43	-1	UT	UTAH	31	32	1
ME	MAINE	24	24	0	VA	VIRGINIA	47	48	1
МІ	MICHIGAN	81	85	4	WI	WISCONSIN	65	62	-3
MN	MINNESOTA	65	65	0	WT	WEST TEXAS	8	8	0
MR	METROPOLITAN	89	86	-3	wv	WEST VIRGINIA	12	13	1
MS	MISSISSIPPI	11	12	1	WY	WYOMING	25	23	-2
MT	MONTANA	16	16	0	TOTAL		3,034	3,033	-1

Of the 3,033 year-round clubs registered in 2019, 46 are "organizations." Organizations are group members which conduct a program in swimming (schools, recreation districts, swim leagues, YMCA, AAU, zone of LSCs) which may also have USA Swimming member clubs within its program; other groups which are composed of persons joined together in support of swimming or some aspect of it (Rotary Club, Boy Scouts, athletic clubs, Chamber of Commerce, city government) or anyone who evidences an interest in the sport of swimming and wishes to support it. Organizations do not have athletes, coaches or insurance coverage.



COUNT OF YEAR-ROUND CLUBS BY NUMBER OF YEAR-ROUND ATHLETE MEMBERS REGISTERED FOR 2019

NO. OF MEMBERS	NO. OF CLUBS	% OF TOTAL CLUBS	TOTAL MEMBERS	% OF TOTAL MEMBERS	AVG. NO. OF MEMBERS PER CLUB
1 TO 50	1,007	34.6%	25,879	7.5%	26
51 TO 100	739	25.3%	54,547	15.7%	73
101 TO 150	429	14.8%	52,694	15.2%	122
151 TO 200	279	9.6%	48,529	14.0%	173
201 TO 250	155	5.4%	34,327	10.0%	221
251 TO 500	249	8.6%	83,979	24.3%	337
501 TO 1,000	44	1.5%	29,581	8.6%	673
1,001 OR MORE	10	0.3%	16,464	4.8%	1646
TOTAL	2,912		346,000		118

Seasonal Club Membership

At the option of the LSC, seasonal club membership may be offered for one or two periods of not more than 150 days per period. The seasonal membership program offers a competitive swimming program to clubs who have athletes that swim for only part of the year. They may compete in USA Swimming competitions below the Zone Championship level.

All clubs join USA Swimming through their Local Swimming

Committee (LSC), one of 59 local organizations responsible for administering USA Swimming activities in a defined geographical area. Within each LSC, a designated Registration/Membership Chair is responsible for providing information and applications to all interested groups.

All USA Swimming registered seasonal clubs have liability insurance coverage for the designated period of the membership.

SEASON 1 CLUB MEMBERSHIP BY LSC – 2018 VS. 2019

LSC CODE	LSC NAME	2018	2019	INC./DEC.
AD	ADIRONDACK	1	1	0
CA	SOUTHERN CALIFORNIA	5	4	-1
со	COLORADO	22	24	2
FL	FLORIDA	14	13	-1
GA	GEORGIA	11	14	3
IA	IOWA	3	3	0
LE	LAKE ERIE	0	2	2
MN	MINNESOTA	1	0	-1
NM	NEW MEXICO	1	1	0
ОН	ОНІО	3	5	2
OR	OREGON	4	4	0
PC	PACIFIC	2	1	-1
SE	SOUTHEASTERN	4	2	-2
TOTAL		71	74	3

SEASON 2 CLUB MEMBERSHIP BY LSC - 2018 VS. 2019

LSC CODE	LSC NAME	2018	2019	INC./DEC.
со	COLORADO	4	5	1
GA	GEORGIA	11	12	1
LA	LOUISIANA	1	1	0
MV	MISSOURI VALLEY	20	18	-2
ОН	оню	2	2	0
PC	PACIFIC	2	4	2
PN	PACIFIC NORTHWEST	0	1	1
SD	SOUTH DAKOTA	4	4	0
SE	SOUTHEASTERN	2	0	-2
SN	SIERRA NEVADA	1	0	-1
TOTAL		47	47	0

Number of of LSCs with one seasonal club membership period only:

Number of LSCs with two seasonal club membership periods:

Number of LSCs with no seasonal club memberships:



Non-Athlete Membership

All non-athletes join USA Swimming through their Local Swimming Committee (LSC), one of 59 local organizations responsible for administering USA Swimming activities in a defined geographical area. Within each LSC, a designated Registration/Membership Chair is responsible for providing information and applications to all interested individuals.

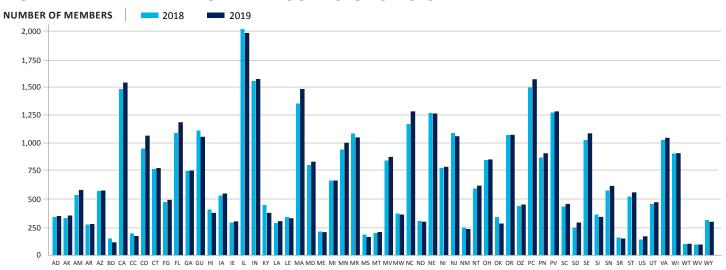
Non-athlete membership is for a calendar year period (January – December). New non-athlete memberships processed on or after September 1 are valid through December 31 of the following year.

Non-athlete members are coaches, jr. coaches, officials, board members, parents and other individuals who do not swim. Nonathlete members can be designated as one or more registration types: coach/official, coach/official/other, and official/other.

All non-athlete membership categories provide liability and secondary accident medical insurance coverage, and, in addition, members receive a complimentary USA Swimming rulebook as well as complimentary issues of Splash, the official USA Swimming magazine.



NON-ATHLETE MEMBERSHIP BY LSC - 2018 VS. 2019



NON-ATHLETE MEMBERSHIP BY LSC - 2018 VS. 2019

LSC CODE	LSC NAME	2018	2019	INC./DEC.	LSC CODE	LSC NAME	2018	2019	INC./DEC.
AD	ADIRONDACK	339	347	8	MW	MIDWESTERN	371	360	-11
AK	ALASKA	330	351	21	NC	NORTH CAROLINA	1,170	1,281	111
AM	ALLEGHENY MOUNTAIN	535	580	45	ND	NORTH DAKOTA	303	296	-7
AR	ARKANSAS	271	275	4	NE	NEW ENGLAND	1,269	1,262	-7
AZ	ARIZONA	573	574	1	NI	NIAGARA	778	786	8
BD	BORDER	148	112	-36	NJ	NEW JERSEY	1,091	1,059	-32
CA	SOUTHERN CALIFORNIA	1,480	1,538	58	NM	NEW MEXICO	246	230	-16
СС	CENTRAL CALIFORNIA	193	169	-24	NT	NORTH TEXAS	595	618	23
со	COLORADO	952	1064	112	ОН	ОНІО	848	852	4
СТ	CONNECTICUT	768	775	7	ОК	OKLAHOMA	340	279	-61
FG	FLORIDA GOLD COAST	471	491	20	OR	OREGON	1,073	1,072	-1
FL	FLORIDA	1,090	1,184	94	OZ	OZARK	437	449	12
GA	GEORGIA	752	752	0	PC	PACIFIC	1,497	1,568	71
GU	GULF	1,111	1,054	-57	PN	PACIFIC NORTHWEST	870	907	37
ні	HAWAIIAN	408	375	-33	PV	POTOMAC VALLEY	1,270	1,281	11
IA	IOWA	533	548	15	SC	SOUTH CAROLINA	431	455	24
IE	INLAND EMPIRE	291	299	8	SD	SOUTH DAKOTA	244	228	-16
IL	ILLINOIS	2,018	1,981	-37	SE	SOUTHEASTERN	1,028	1,085	57
IN	INDIANA	1,551	1,570	19	SI	SAN DIEGO-IMPERIAL	362	339	-23
KY	KENTUCKY	448	375	-73	SN	SIERRA NEVADA	576	616	40
LA	LOUISIANA	286	301	15	SR	SNAKE RIVER	156	146	-10
LE	LAKE ERIE	339	327	-12	ST	SOUTH TEXAS	520	558	38
MA	MIDDLE ATLANTIC	1,353	1,481	128	US	USA SWIMMING	138	166	28
MD	MARYLAND	804	832	28	UT	UTAH	457	470	13
ME	MAINE	210	203	-7	VA	VIRGINIA	1,025	1,045	20
МІ	MICHIGAN	664	663	-1	WI	WISCONSIN	907	908	1
MN	MINNESOTA	942	1,001	59	WT	WEST TEXAS	98	99	1
MR	METROPOLITAN	1,083	1,049	-34	WV	WEST VIRGINIA	93	92	-1
MS	MISSISSIPPI	182	160	-22	WY	WYOMING	313	296	-17
MT	MONTANA	198	204	6			20.674	40.248	CAR
MV	MISSOURI VALLEY	842	875	33	TOTAL		39,671	40,313	642

BREAKDOWN, BY CATEGORY, OF THE NON-ATHLETE **MEMBERS REGISTERED IN 2019**

INDIVIDUAL	39,777
LIFE – NEW	36
LIFE – FROM PRIOR YEARS	500

40,313

2019 COACHES & OFFICIALS

(included in the non-athlete membership totals on page 46)

LSC CODE	LSC NAME	PART- TIME COACH	FULL- TIME COACH	TOTAL COACH	OFFICIALS	LSC CODE	LSC N
AD	ADIRONDACK	184	11	195	88	MW	MID
AK	ALASKA	105	20	125	190	NC	NOR
AM	ALLEGHENY MOUNTAIN	321	51	372	161	ND	NOR
AR	ARKANSAS	102	23	125	107	NE	NEW
AZ	ARIZONA	233	91	324	220	NI	NIAG
BD	BORDER	53	0	53	49	NJ	NEW
CA	SOUTHERN CALIFORNIA	744	327	1,071	249	NM	NEW
СС	CENTRAL CALIFORNIA	66	31	97	44	NT	NOR
СО	COLORADO	358	147	505	436	он	ОНІС
СТ	CONNECTICUT	272	110	382	366	ок	OKLA
FG	FLORIDA GOLD COAST	182	99	281	223	OR	OREC
FL	FLORIDA	474	174	648	461	OZ	OZAF
GA	GEORGIA	244	173	417	305	PC	PACII
GU	GULF	326	154	480	377	PN	PACII
н	HAWAIIAN	170	12	182	175	PV	РОТО
IA	IOWA	236	55	291	244	sc	sou
IE	INLAND EMPIRE	91	18	109	135	SD	sou
IL	ILLINOIS	889	204	1,093	844	SE	SOUT
IN	INDIANA	726	65	791	728	SI	SAN
KY	KENTUCKY	87	28	115	226	SN	SIERI
LA	LOUISIANA	140	38	178	127	SR	SNAK
LE	LAKE ERIE	212	25	237	54	ST	SOUT
MA	MIDDLE ATLANTIC	767	141	908	520	US	USA :
MD	MARYLAND	233	39	272	327	UT	UTAH
ME	MAINE	52	25	77	113	VA	VIRG
МІ	MICHIGAN	411	105	516	106	WI	WISC
MN	MINNESOTA	424	102	526	331	WT	WES
MR	METROPOLITAN	570	53	623	395	WV	WES.
MS	MISSISSIPPI	57	15	72	79	WY	WYO
MT	MONTANA	75	3	78	102	TOTAL	
MV	MISSOURI VALLEY	341	39	380	453	TOTAL	

LSC CODE	LSC NAME	PART- TIME COACH	FULL- TIME COACH	TOTAL COACH	OFFICIALS
MW	MIDWESTERN	203	16	219	120
NC	NORTH CAROLINA	423	210	633	569
ND	NORTH DAKOTA	116	6	122	134
NE	NEW ENGLAND	550	149	699	517
NI	NIAGARA	392	33	425	301
NJ	NEW JERSEY	496	63	559	492
NM	NEW MEXICO	107	15	122	101
NT	NORTH TEXAS	186	94	280	224
ОН	ОНІО	380	95	475	342
ОК	OKLAHOMA	117	14	131	105
OR	OREGON	238	76	314	619
OZ	OZARK	161	36	197	212
PC	PACIFIC	459	256	715	659
PN	PACIFIC NORTHWEST	229	83	312	481
PV	POTOMAC VALLEY	488	127	615	623
SC	SOUTH CAROLINA	152	54	206	191
SD	SOUTH DAKOTA	62	18	80	132
SE	SOUTHEASTERN	393	118	511	512
SI	SAN DIEGO-IMPERIAL	114	69	183	128
SN	SIERRA NEVADA	163	55	218	374
SR	SNAKE RIVER	58	10	68	63
ST	SOUTH TEXAS	243	100	343	206
US	USA SWIMMING	11	4	15	0
UT	UTAH	189	22	211	224
VA	VIRGINIA	304	124	428	475
WI	WISCONSIN	386	88	474	376
WT	WEST TEXAS	53	10	63	33
WV	WEST VIRGINIA	41	10	51	47
WY	WYOMING	114	13	127	142
TOTAL		15,973	4,346	20,319	16,637

COACHES



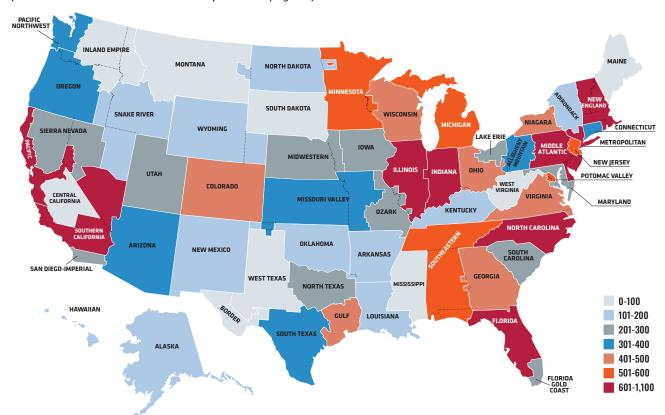


OFFICIALS

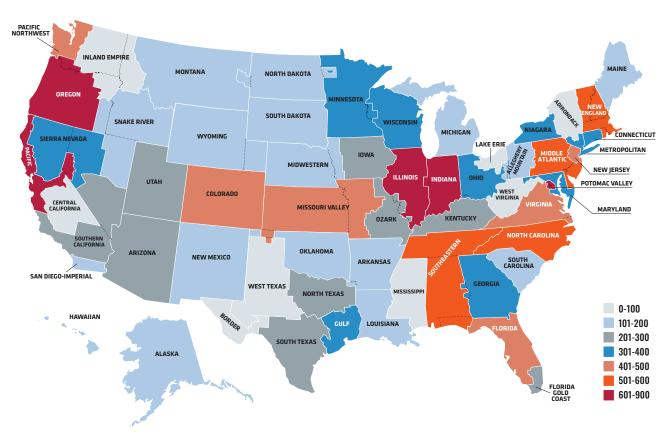


2019 NON-ATHLETE COACH MEMBERSHIP BY LSC

(included in the non-athlete membership totals on page 46)



2019 NON-ATHLETE OFFICIALS MEMBERSHIP BY LSC

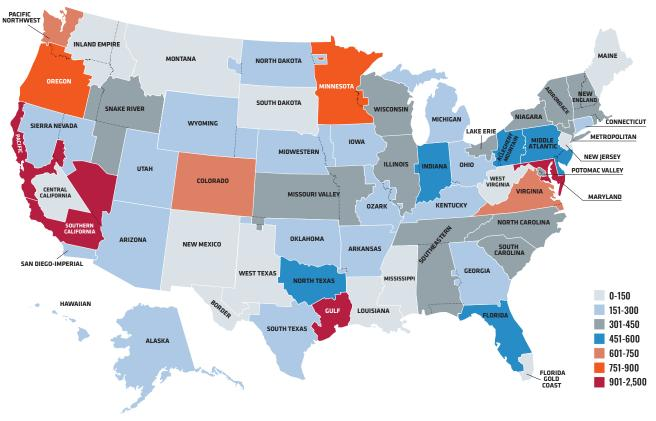


2019 NON-ATHLETE OTHER MEMBERSHIP BY LSC

(included in the non-athlete membership totals on page 46)

LSC CODE	LSC NAME	OTHER	LSC CODE	LSC NAME	OTHER	LSC CODE	LSC NAME	OTHER
AD	ADIRONDACK	72	LE	LAKE ERIE	40	OZ	OZARK	58
AK	ALASKA	85	MA	MIDDLE ATLANTIC	151	PC	PACIFIC	201
AM	ALLEGHENY MOUNTAIN	106	MD	MARYLAND	238	PN	PACIFIC NORTHWEST	132
AR	ARKANSAS	48	ME	MAINE	24	PV	POTOMAC VALLEY	61
AZ	ARIZONA	61	МІ	MICHIGAN	52	SC	SOUTH CAROLINA	66
BD	BORDER	11	MN	MINNESOTA	171	SD	SOUTH DAKOTA	30
CA	SOUTHERN CALIFORNIA	271	MR	METROPOLITAN	104	SE	SOUTHEASTERN	124
СС	CENTRAL CALIFORNIA	37	MS	MISSISSIPPI	18	SI	SAN DIEGO-IMPERIAL	49
со	COLORADO	161	MT	MONTANA	46	SN	SIERRA NEVADA	47
СТ	CONNECTICUT	47	MV	MISSOURI VALLEY	76	SR	SNAKE RIVER	64
FG	FLORIDA GOLD COAST	24	MW	MIDWESTERN	43	ST	SOUTH TEXAS	37
FL	FLORIDA	112	NC	NORTH CAROLINA	123	US	USA SWIMMING	150
GA	GEORGIA	51	ND	NORTH DAKOTA	80	UT	UTAH	68
GU	GULF	272	NE	NEW ENGLAND	94	VA	VIRGINIA	166
н	HAWAIIAN	40	NI	NIAGARA	86	WI	WISCONSIN	109
IA	IOWA	121	NJ	NEW JERSEY	27	WT	WEST TEXAS	6
IE	INLAND EMPIRE	76	NM	NEW MEXICO	28	wv	WEST VIRGINIA	12
IL	ILLINOIS	113	NT	NORTH TEXAS	123	WY	WYOMING	68
IN	INDIANA	105	ОН	ОНІО	61			
KY	KENTUCKY	40	ОК	OKLAHOMA	54	TOTAL		5,151
LA	LOUISIANA	21	OR	OREGON	190			

2019 NON-ATHLETE OTHER MEMBERSHIP BY LSC



2019 NON-ATHLETE MEMBERSHIP – ETHNICITY

Non-athletes are asked, but not mandated, to provide ethnicity information on the registration form.

	AFRICAN American Or Black		RICAN	AMER. II Alaska		ASI	IAN	HISPAI Lat		NATIVE H OTHER F		WH	WHITE		OTHER		MIXED		NO RESPONSE	
LSC CODE	LSC NAME	FEMALE	MALE	FEMALE	MALE	FEMALE	MALE	FEMALE	MALE	FEMALE	MALE	FEMALE	MALE	FEMALE	MALE	FEMALE	MALE	FEMALE	MALE	
AD	ADIRONDACK	3	2	1	1	1	0	3	0	1	1	185	134	2	0	1	3	3	5	
AK	ALASKA	0	1	4	1	2	2	1	1	0	0	149	91	2	1	7	3	54	32	
AM	ALLEGHENY MOUNTAIN	6	1	1	0	6	5	2	4	1	0	286	229	2	0	5	4	17	10	
AR	ARKANSAS	0	0	0	1	1	5	2	2	0	1	129	124	2	0	1	1	3	3	
AZ	ARIZONA	2	2	1	1	6	13	7	12	0	4	210	198	3	0	17	13	35	50	
BD	BORDER	0	0	0	0	0	1	5	7	0	0	5	12	0	0	1	2	30	49	
CA	SOUTHERN CALIFORNIA	9	19	1	2	68	69	67	79	7	5	430	416	8	7	68	79	123	80	
СС	CENTRAL CALIFORNIA	1	1	0	0	3	2	3	3	0	0	27	41	0	1	2	5	46	32	
со	COLORADO	1	1	0	3	11	12	7	12	0	1	380	354	1	1	28	12	150	89	
СТ	CONNECTICUT	6	4	0	1	23	22	15	13	2	0	322	289	1	6	11	13	22	25	
FG	FLORIDA GOLD COAST	7	12	0	0	5	7	39	94	1	0	137	144	2	1	0	3	14	24	
FL	FLORIDA	9	13	0	1	17	7	21	25	2	1	404	466	3	4	29	30	87	65	
GA	GEORGIA	15	25	0	0	9	11	5	7	1	0	315	275	2	5	18	16	19	29	
GU	GULF	20	21	1	1	21	51	31	33	0	1	369	387	3	6	35	35	19	17	
н	HAWAIIAN	1	1	0	0	56	40	1	6	24	23	99	77	1	0	24	14	3	5	
IA	IOWA	1	1	0	1	4	6	4	2	0	2	273	212	1	1	7	8	11	14	
IE	INLAND EMPIRE	0	1	1	1	3	2	5	0	0	1	154	105	1	0	6	5	7	7	
IL	ILLINOIS	17	28	1	1	23	23	40	53	1	1	490	443	3	6	20	23	383	420	
IN	INDIANA	4	9	0	0	9	6	3	9	0	0	413	521	1	0	4	10	341	239	
KY	KENTUCKY	1	1	0	0	5	2	1	4	0	0	159	160	1	2	0	2	14	22	
LA	LOUISIANA	2	7	0	0	4	5	5	1	0	0	144	115	0	0	2	4	6	6	
LE	LAKE ERIE	0	2	0	0	1	2	1	2	0	0	44	64	0	1	0	1	96	113	
MA	MIDDLE ATLANTIC	10	13	0	1	12	17	6	8	0	3	627	681	1	5	10	16	46	24	
MD	MARYLAND	25	23	0	2	8	13	2	8	1	1	315	292	2	1	9	12	58	59	
ME	MAINE	0	1	2	1	4	2	0	2	0	0	97	77	2	0	0	1	7	7	
МІ	MICHIGAN	5	16	0	0	4	10	5	4	0	1	222	284	0	2	6	8	46	49	
MN	MINNESOTA	1	2	0	0	11	17	4	3	0	0	501	395	2	2	9	14	19	20	
MR	METROPOLITAN	25	29	0	1	31	38	22	52	0	1	274	296	4	4	21	22	118	111	
MS	MISSISSIPPI	2	5	0	0	1	1	4	1	1	0	56	53	0	0	1	3	23	9	
MT	MONTANA	0	0	1	0	1	0	0	1	0	0	71	57	0	0	3	0	39	31	
MV	MISSOURI VALLEY	1	1	2	0	6	3	6	4	0	0	258	264	1	2	11	7	178	130	
MW	MIDWESTERN	0	3	0	0	2	1	1	3	0	0	177	159	0	0	8	3	1	2	

2019 NON-ATHLETE MEMBERSHIP – ETHNICITY

Non-athletes are asked, but not mandated, to provide ethnicity information on the registration form.

		AFRI Amer Or B	RICAN	AMER. II Alaska		ASI	AN	HISPAI Lat		NATIVE H OTHER F		WH	IITE	OTH	HER	MIXED		NO RESPONSE	
LSC CODE	LSC NAME	FEMALE	MALE	FEMALE	MALE	FEMALE	MALE	FEMALE	MALE	FEMALE	MALE	FEMALE	MALE	FEMALE	MALE	FEMALE	MALE	FEMALE	MALE
NC	NORTH CAROLINA	17	15	0	3	22	26	8	7	1	1	548	562	3	7	17	12	23	25
ND	NORTH DAKOTA	0	0	0	1	1	2	1	0	0	0	167	102	0	1	2	0	9	10
NE	NEW ENGLAND	9	13	0	0	30	55	9	6	1	1	554	469	1	3	24	33	22	31
NI	NIAGARA	4	2	1	1	8	8	2	8	1	1	360	345	3	4	7	6	14	10
NJ	NEW JERSEY	14	16	1	0	47	91	18	26	1	1	320	371	2	8	14	10	60	59
NM	NEW MEXICO	1	0	1	1	7	2	14	15	0	1	90	72	1	1	9	5	7	5
NT	NORTH TEXAS	5	8	1	2	28	35	18	17	1	1	210	202	0	0	13	16	29	32
ОН	ОНІО	1	6	0	1	1	4	2	2	0	0	187	244	2	0	2	2	210	188
ОК	OKLAHOMA	0	0	0	1	0	0	0	1	0	0	24	33	0	0	4	1	118	95
OR	OREGON	2	2	5	1	54	49	12	11	2	1	479	347	4	4	27	23	34	22
OZ	OZARK	6	4	0	1	4	5	2	4	0	0	171	209	0	0	1	4	21	17
PC	PACIFIC	7	11	0	2	128	198	18	25	8	6	428	492	5	15	61	61	41	57
PN	PACIFIC NORTHWEST	2	1	0	0	68	110	3	5	2	4	304	288	3	7	22	20	38	29
PV	POTOMAC VALLEY	34	38	0	1	35	56	8	17	0	2	328	372	3	8	18	17	160	184
sc	SOUTH CAROLINA	3	8	0	1	7	4	0	10	0	0	199	174	3	0	8	11	16	11
SD	SOUTH DAKOTA	0	0	1	1	1	0	0	0	0	0	113	77	0	0	3	2	19	11
SE	SOUTHEASTERN	13	13	2	0	11	12	8	14	1	2	483	459	1	1	13	17	13	21
SI	SAN DIEGO- IMPERIAL	0	1	1	0	13	20	10	17	2	0	102	122	2	3	12	17	7	9
SN	SIERRA NEVADA	1	1	2	1	11	15	6	12	1	0	169	139	1	3	21	22	99	112
SR	SNAKE RIVER	0	0	0	0	3	2	2	2	1	0	76	53	0	0	0	3	3	1
ST	SOUTH TEXAS	0	9	1	1	6	18	32	33	0	0	176	208	1	1	22	21	9	19
US	USA SWIMMING	0	1	0	0	0	3	2	0	0	0	27	28	0	0	0	0	63	41
UT	UTAH	1	1	0	0	7	3	7	3	1	4	238	168	0	1	3	9	15	9
VA	VIRGINIA	4	14	0	2	4	14	9	10	1	2	459	455	2	0	4	16	22	27
WI	WISCONSIN	2	5	1	0	5	9	7	7	0	0	449	361	1	1	10	10	25	15
WT	WEST TEXAS	0	0	0	2	1	0	5	5	0	0	36	40	1	0	3	3	0	3
wv	WEST VIRGINIA	0	0	0	0	1	0	1	1	0	0	24	43	0	2	1	0	9	9
WY	WYOMING	0	2	1	0	1	2	0	4	0	0	160	103	1	0	8	6	2	5
	TOTAL	300	415	34	43	862	1,138	522	717	66	74	14,603	13,953	91	128	693	719	3,106	2,835
NON	% OF TOTAL N-ATHLETE (40,273)	.7%	1%	.1%	.1%	2.1%	2.8%	1.3%	1.8%	.2%	.2%	36.3%	34.6%	.2%	.3%	1.7%	1.8%	7.7%	7%

NOTE: 14.8% of non-athletes did not respond to the ethnicity question on their registration form. Response to this question is not mandatory.

Allied Membership

Organizations that meet the following criteria may apply for allied membership in USA Swimming.

The organization must have:

- 1. a national swimming program;
- 2. closed national competition that provides for elite athlete development or production;
- 3. due process;
- 4. a rulebook; and
- 5. an officials training program.

Application for allied membership must be approved by USA

Swimming's Board of Directors and by the House of Delegates. Due to a recent restructuring of the Board, allied members do not have a seat on the board currently. Allied members are entitled to at least one (1) delegate to the House of Delegates. The Board of Directors recommends to the House of Delegates how many additional delegates they may have; the House must approve the additional delegates. The organization must pay \$50 for each additional delegate.

In 2019, there was one allied membership:

■ YMCA of the USA

Affiliate Membership

Organizations that have an interest in swimming may apply for affiliate membership in USA Swimming.

Application for affiliate membership must be approved by USA Swimming's Board of Directors and then by the House of Delegates. Dues for affiliate membership are \$100 annually and entitles each affiliate organization to at least one (1) delegate to the House of Delegates. The House of Delegates determines how many additional delegates they may have. The organization must pay \$50 for each additional delegate.

In 2019, there were 6 affiliate memberships:

- Amateur Athletic Union of the U.S., Inc.
- American Swimming Coaches Association
- College Swimming Coaches Association of America, Inc.
- National Junior College Athletic Association
- International Swimming Hall of Fame, Inc.
- American Red Cross



